PORCH ENCLOSURE SYSTEMS






JUST RELAX...

and imagine the feeling of kicking back and enjoying your favorite outdoor space from inside your perfectly enclosed patio, free from insects and impervious to weather.







Prior to adding porch panels, this space was susceptible to insects and wildlife.



PORCH ENCLOSURE SYSTEMS 3



TOTAL TRANSFORMATION

Porch Enclosure Systems by SummerSpace® are a perfect way to add comfort to any covered porch or patio. Insects can't penetrate our extra strength polyester screening, which is just dark enough to give a hint of privacy. These systems are a must-have on any porch, veranda or patio area.







The beauty of **Porch Enclosure Systems by SummerSpace**[®] is that they conform to any space. Custom made to fit almost any size porch opening, these systems consist of panels made with powder coated aluminum framing, tempered glass, and durable screen. Designed to be as functional, compact and strong as possible, we've engineered significant performance into a slender panel design for a weatherproof room that will endure for years. Panels connect securely for a quick and efficient installation.

SummerSpace Porch Enclosures allow you to turn your open porch into a retreat that's free of insects, with a perfect hint of privacy that comes from our extra strength polyester screening. Use your porch as a bug free screen room in summer months. As the weather or seasons change, slide your tempered glass windows closed for a weatherproof room that can be enjoyed during cooler times of the year.







These panels made a dramatic difference on this porch, turning it into living space that can be enjoyed all year. The sliding panes can be removed easily for a screen room in warmer months.



PORCH ENCLOSURES ARE A



SMART INVESTMENT



Porch enclosure panels offer a range of benefits for homeowners. One of the main advantages is their quick installation time, with most projects taking less than a day to complete. These panels are also custom-sized, ensuring a perfect fit for any porch or patio. Additionally, they require no additional finish under normal circumstances.

By enclosing a porch, homeowners can quickly gain additional living space that is both functional and aesthetically pleasing. Furthermore, this upgrade adds value to a home at a fraction of the cost of a four-season room. Finally, porch enclosure panels provide flexibility, allowing homeowners to adapt to various weather conditions by easily sliding or removing the tempered glass and screens.






PREMIUM FRAME FINISHES

SUMMERSHIELD™

All powder coatings and applications are not created equal. Our industry leading pretreatment, and proprietary SummerShield powder coating finish, exceeds AAMA 2604 specifications including 3,000 hour salt spray testing. This super durable finish includes UV inhibitors that extend the life of the beautiful, fade resistant finish. Choose from thirteen low gloss, lightly textured finishes. SummerShield takes it one step further by infusing our coatings with anti-microbial technology for the ultimate in low maintenance finishes.





SS6005 Forest Green Textured



PANEL STYLE SELECTION GUIDE

CUSTOM WINDOW PANELS WITH TEMPERED GLASS increments





DOOR STYLE SELECTION GUIDE

in 1/8" increments CUSTOM DOORS WITH TEMPERED GLASS

Double Door Range		60" to 106" in 1/8" increments					
EXAMPLES	Overall Door Width	60"	72"	84"	96"	106"	
	Net Opening Width for Sliding Door	24"	30"	36"	42"	47"	

Net opening with all doors removed is 5" less than the overall door width.

To calculate the approximate net opening with all doors in place, take the overall door width including the frame, divide by 2, minus 6".



D2

Sliding patio door with glass and screen Widths from 60" to 106" | Door heights from 78" to 88" Our 106" extra wide door is hot tub accessible




Sliding doors requiring a solid transom are available only with fixed aluminum. Because the door frames are shipped unassembled, we are unable to ship unframed pieces of glass. If glass is preferred, we recommend finding a local glass company that can supply and install it for you. The aluminum can be easily removed and used as a template. The glass thickness is 4mm or 5/32".

Sliding patio door with transom Widths from 60" to 106" | Door heights from 78" to 88" Overall door heights including Transom up to 120" Transom height with fixed aluminum 101/8" to 36" Transom height with sliding glass 14¹/₈" to 36"

Triple Door Range		96" to 124" in 1/8" increments			
PLES	Overall Door Width	96"	106"	124"	
EXAMPLES	Net Opening Width for Sliding Door	27.5"	30"	36"	

Net opening with all doors removed is 5" less than the overall door width.

To calculate the approximate net opening with all doors in place, take the overall panel width including the frame, divide by 3, minus 6".



D3

Triple panel center sliding patio door with glass and screen Widths from 96" to 124" | Door heights from 78" to 88"


Notes:

- Doors with glass include sliding and stationary glass panels and one sliding screen door.
- Doors ordered with screen only include stationary screen panels and one sliding screen door.
- Screen only doors from 78" to 92", transom height 14¹/₈" to 36".
- All screens include standard mesh. No-see-um screening is available for a small additional cost.



D3T

Triple panel center sliding patio door with glass, screen & transom Widths from 96" to 124" | Door heights from 78" to 88" Overall door heights including Transom up to 120" Transom height with fixed aluminum 101/8" to 36' Transom height with sliding glass 141/8" to 36"



EXTRUDED ALUMINUM

Aluminum is a versatile, stable building material used in many architectural, industrial, and building product applications because of its strength and durability. Aluminum is uniform in quality when extruded and will never rust. It is affordable, corrosion-resistant, and extremely strong, providing a great surface to powder coat for a lasting outdoor finish. Aluminum is also low maintenance, recyclable, and unlike roll-formed shaped products, aluminum extrusion is structurally stable. These are some of the many aspects of SummerSpace Porch Enclosure Systems that assure its long-lasting durability.



COLOR MATCHED TRIM

Our two-piece aluminum powder coated trim is a seamless way to add that finishing touch. Available in two sizes, our narrow width is 1³/₈" to cover gaps up to ³/₄" and a wider 1⁷/₈" to cover gaps up to 11/₄". This unique two-part trim design attaches easily to the panel with an easy snap on cap to hide the screws. With a beautiful panel-matching low gloss finish, this trim can be used inside, outside, or both. Our custom-matched silicone sealant is the perfect way to get a waterproof seal with a finishing touch. Touch-up paint pens are available for that occasional scratch or nick.

SILICONE SEALANT Our silicone is made to match your frame!

We recommend one tube of color-matched sealant for every one to two panels.

Perfect

Our color matched sealants and touch-up


SUMMERSPAC





EASY TO REMOVE SASHES

For the days when the air is warm and the breeze is refreshing, you may want to simply have a screen enclosure for your porch. SummerSpace window panes are easy to remove and reinsert with minimal effort, allowing you to customize your comfort as the weather changes. To remove your panes, simply lift upward and slide out from the bottom. To reinsert, lift upward so the pane slides into the groove and allow it to slide down into place.



FLEXSCREEN®

SummerSpace® Porch Enclosure Systems are made exclusively with FlexScreen®. Created using flexible spring steel coated in exterior-grade PVC, the FlexScreen frame is nearly indestructible, scratch-resistant, and impervious to weather extremes. Held firmly in place by tension, the frame disappears into the screen pocket for an unobstructed view. And FlexScreen installs and removes in seconds for easy cleaning. We're proud to offer this premium, hassle-free product on our popular SummerSpace® Porch Enclosure Systems!

detail.

paints give a seamless finishing touch!

TONO

TOUCH-UP PAINT PEN Pens are available in all frame colors!

We recommend one pen of touch-up paint per project.



SS2024.Enclosures Rev 4 SUMMERSPACE® DEALER:

