

# **INTERIOR MOULDING & TRIM**

Northeast US



# EXCEPTIONAL EXPERIENCES, EVERY DAY

We're more than a millwork company. We're a trusted partner serving those in the pursuit of a remarkable home.

Metrie creates high-quality, finely crafted architectural elements that help people transform houses into homes. Because we understand that when you're home, you're whole.

# EXTENSIVE REACH WITH A LOCAL FEEL

Metrie has the broad reach and supply chain expertise of an industry leader with the personal touch of a family business.

We operate six domestic manufacturing facilities between the U.S. and Canada, and we are the largest manufacturer of MDF moulding in North America.



# **TAILORED SOLUTIONS**

We listen to our customers to interpret trends and solve pain points so we can make it easier for them to succeed.

Our mills allow us the flexibility to provide the right solutions to the markets we serve, understanding regional differences and adhering to strict specification standards.



Get inspired today with the Finished Space

thefinishedspace.com














# TABLE OF CONTENTS

- **6** Architraves
- 7 Back Bands
- 8 Baseboards
- 18 Baseboard Caps & Shoes
- 21 Casings
- 33 Coves
- 34 Crowns
- 50 Door Stops
- 51 Hand Rails
- **52** Nosing
- 53 Panel Moulds
- 55 Shiplaps & Wainscot
- 56 Stools
- 58 Miscellaneous
- 64 Flat Stock
- 66 Jambs
- 67 Index



# STORAGE, HANDLING, AND PREPARATION OF ALL MOULDINGS AND S4S BOARDS

Prior to installation, it is important to acclimate your moulding and trim products by storing them in the installation space for at least 3 days. Wood and wood based products can expand and contract depending on internal and external environmental moisture levels. For best results, be sure to store products in a dry location and transport only if fully protected from water. Keep products clean from dirt and debris and finish according to paint and stain manufacturers' recommendations.



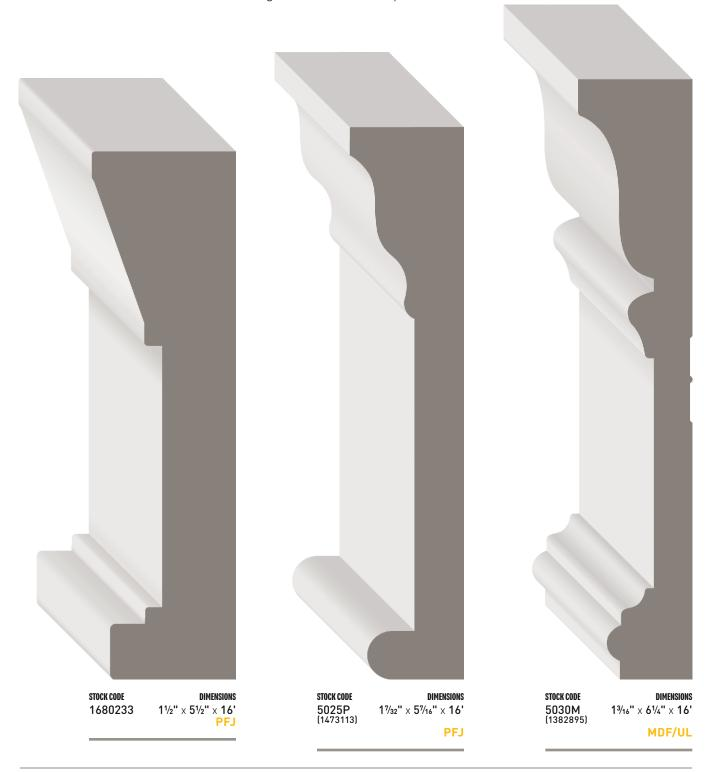
- **ARCHITRAVES:** In classical architecture, it described the main beam resting on the tops of the columns. Today it is often used as a decorative moulding for ornamentation or finishing at the top of windows and doors.
- **BASEBOARDS:** Baseboards are placed along the wall at the floor. They should be chosen to work in harmony with your casings to finish and tie the room together. Baseboards are usually thinner than the casing.
- **BUILD-UPS:** Combining two or more moulding profiles to create a new or custom look. Also called stacking, build-ups make it easy to create the look of custom made trimwork without the high cost.
- **CASINGS:** Casings define the overall character of a room and are often the most visible part of the trim. They are used primarily to cover the gap between drywall and the door or window frame. Casings are generally thicker than the base mouldings.
- **CROWNS:** Crowns are placed along the wall at the ceiling. They come in a wide range of patterns and sizes. Crowns soften the transition from wall to ceiling while adding a distinctive look and charm to your room.

- FINISH BOARDS: Finish Boards come in either S4S (Surfaced 4 Sides) or S3S (Surfaced 3 Sides) and are used for a multitude of purposes including shelving, window liner, bases, casing, etc.
- **PANEL MOULDS:** Panel Moulds are used to frame wall paneling and add an accent to your walls. Often used in furniture construction.
- **RAKE MOULD:** Rakes are often used as crowns. In fact, they are sometimes called "solid crowns".
- **WAINSCOT:** Trimwork installed in the area below a chair rail. Numerous options are available including raised panel, shadow box and beaded. Combined with a chair rail and baseboard, Wainscoting creates a dramatic look to any room.
- WINDOW STOOL: Also called window sill, a Window Stool is the surface installed below the sash of a window. Trim installed under window stool creates a distinctive look and adds a decorative touch.

#### **ARCHITRAVES**

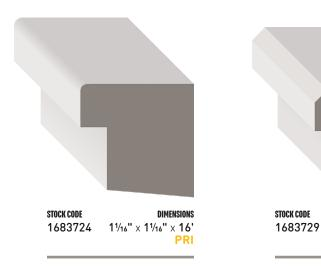
# **ARCHITRAVES**


High above windows and doors, architraves work to add grandeur to any space – reducing miter lines and elevating your look. A great architrave is, above all else, the dressing that's built to impress.





## **BACK BANDS**

Back bands are used in conjunction with casing or baseboard to create a wide variety of trim options for windows and doors.





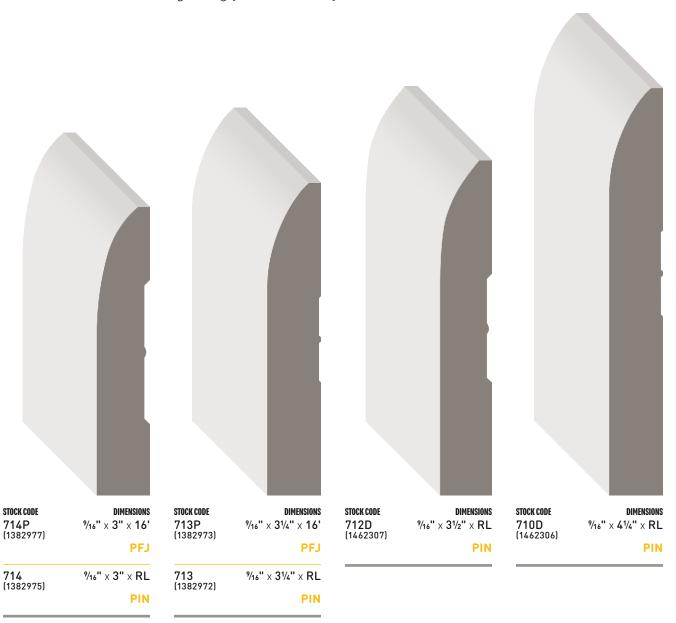


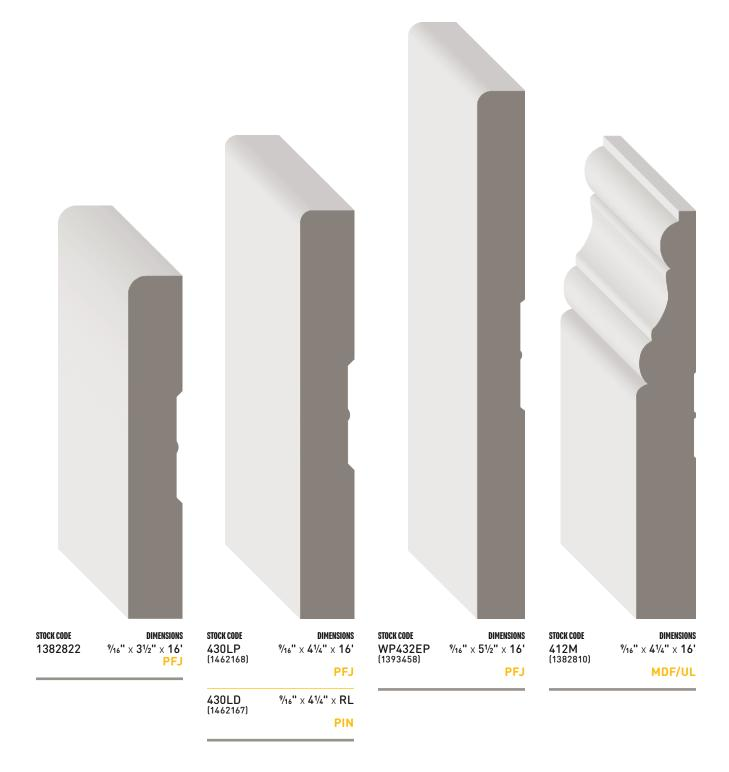


DIMENSIONS

11/16" × 11/16" × 16'

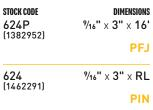
Your look starts here – at the foundation of a room. A great baseboard complements a casing and creates a smooth transition from the wall to the floor, guiding you seamlessly from room to room.













<b>STOCK CODE 623 M</b> (1566985)	DIMENSIONS $1/2$ " $\times$ $31/4$ " $\times$ 16' MDF/UL
<b>623P</b> (1382947)	%16" × 31/4" × 16'
<b>623</b> (1382942)	%16" × 31/4" × RL

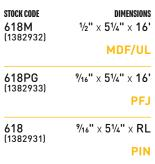


<b>622PG</b> (1462282)	DIMENSIONS $\%_{16}$ " $ imes$ $31/2$ " $ imes$ $16$ '
622D (1462281)	%16" × 3½" × RL
(,	PIN




STOCK CODE	DIMENSIONS
620P (1394610)	%16" × 41/4" × 16'
,	PFJ








STOCK CODE	DIMENSIONS
<b>8711P</b> (1462378)	11/16" × 31/2" × 16'
	PFJ




662PG (1462298)	%16" × 3½" × 16'
	PFJ
662D (1462296)	$\%$ 16" $\times$ 3½" $\times$ RL
,,,,,,,,,,,,,,,,,,,,,,,,,,,,,,,,,,,,,,,	PIN



DIMENSIONS %16" × 41¼" × 16' PFJ	STOCK CODE 660 PG (1462295)
%16" × 41/4" × RL	660D (1462294)



STOCK CODE DIMENSIONS 163ESNYPG (1472832) %16" × 51/4" × 16' PFJ



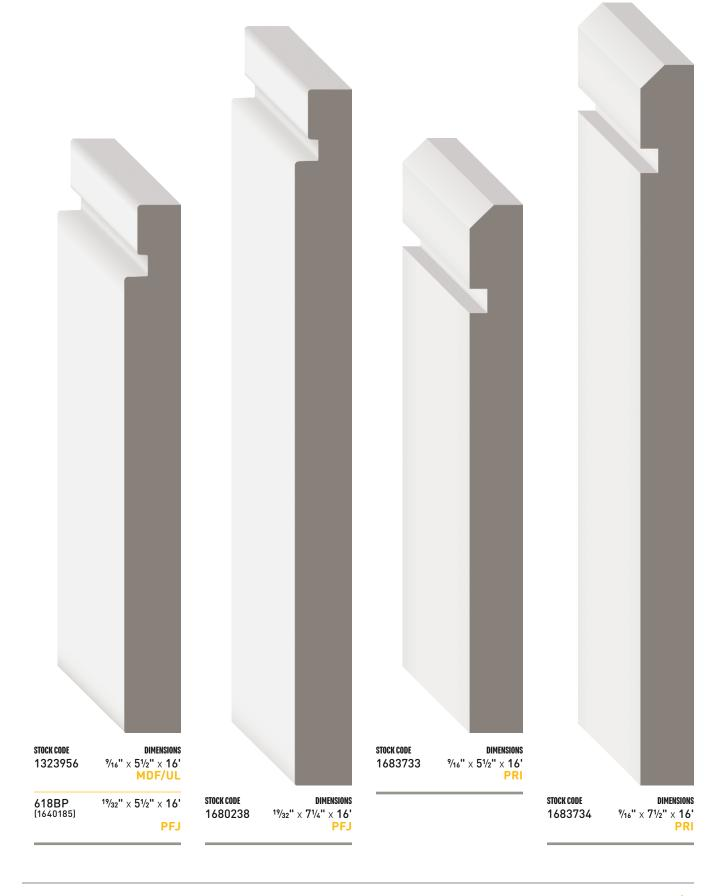
STOCK CODE DIMENSIONS 163EM (1046044) %16" × 51/4" × 16' MDF/UL 163ESPG (1382551)  $\%16"\times5\%"\times16"$ PFJ 163ESD (1461933) %16"  $\times$  51/4"  $\times$  RL



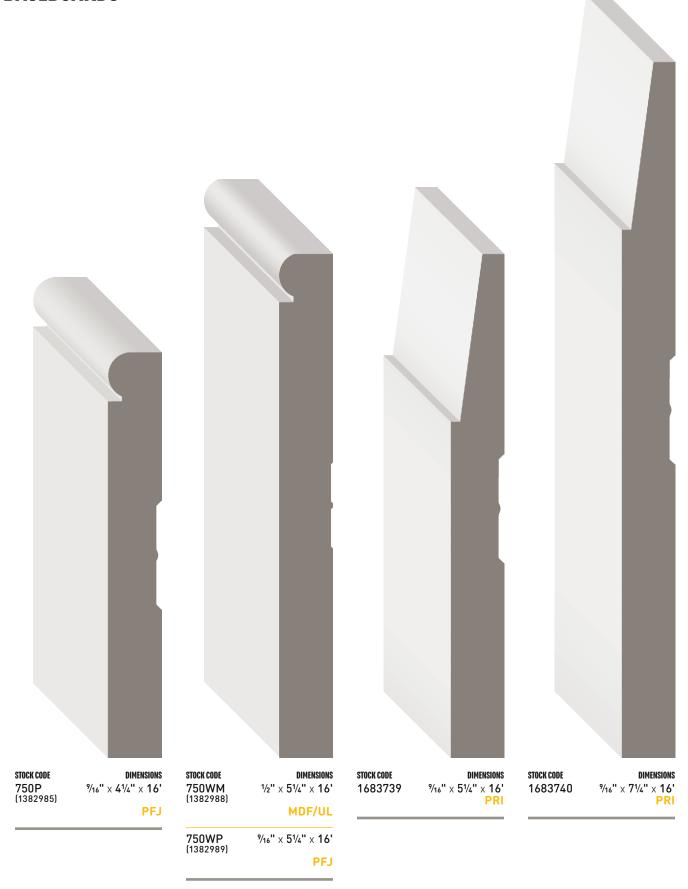
DIMENSIONS STOCK CODE 163E7M (1382541) %16" × 71/4" × 16' MDF/UL 163E7SPG (1472827)  $\%16"\times7\%"\times16"$ **PFJ** 


PIN

**PFJ** 




Images shown represent the standard profile shape and size. Images and dimensions are nominal.


















### **BASEBOARD CAPS & SHOES**

Baseboard caps are added to the top of regular baseboard moulding and flush to the wall to create a finished and more complex architectural moulding. Baseboard shoes are primarily used to trim flooring materials and are often used in combination with a traditional baseboard to conceal variations between the flooring and the base. However, this versatile profile works great to solve numerous trimming needs.








#### **BASEBOARD CAPS & SHOES**




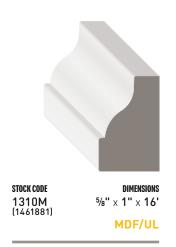
STOCK CODE 126P (1682127)	DIMENSIONS 1/2" × 3/4" × 16"  LVL
<b>126</b> (1461861)	1/2" × 3/4" × RL
127 (1461869)	7/16" × 3/4" × RL
(1401007)	PIN



STOCK CODE DIMENSIONS  $125P \\ (1461860) \\ 1/2" \times 1" \times 16'$ 









#### **BASEBOARD CAPS & SHOES**




PIN




STOCK CODE	DIMENSIONS
164P	11/16" × 11/8" × 16'
(1461941)	PFJ
<b>164D</b>	<sup>11</sup> / <sub>16</sub> " × 11/ <sub>8</sub> " × RL
(1461940)	PIN



STOCK CODE 163M (1382555)	DIMENSIONS 11/16" × 13/8" × 16'  MDF/UL
163P	<sup>11</sup> / <sub>16</sub> " × 1 <sup>3</sup> / <sub>8</sub> " × 16'
(1382557)	PFJ
163D	11/16" × 13/8" × RL
(1461927)	PIN







# **CASINGS**

Casings bring a room together – left to right, top to bottom. And like any framing element, the options are endless, from build-ups of multiple pieces to full wraps. With casings, there's no wrong way, only your way.



327P (1382725)	11/16" × 21/4" × 14'
327PI85 (1382728)	$^{11}\!/_{16}"\times21\!/_{4}"\times85"$
	PFJ
327 (1382723)	11/16" × 21/4" × RL
327F07 (1382724)	$^{11}\!/_{16}"\times2^{1}\!/_{4}"\times7"$
	PIN

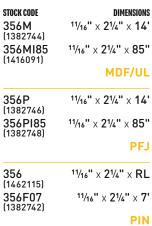


315PG 11/16" × 21/2" × 16' (1462077) 315PG[85 (1462078] 11/16" × 21/2" × 85" (PFJ
315D 11/16" × 21/2" × RL PIN



STOCK CODE	DIMENSIONS
448D (1462199)	<sup>11</sup> / <sub>16</sub> " × 3 <sup>1</sup> / <sub>2</sub> " × RL
(1.102.77)	PIN







STUCK CODE	DILIENGIONO
351PGF14 (1462111)	<sup>11</sup> / <sub>16</sub> " × 2½" × 14'
351PGF16 (1462112)	<sup>11</sup> / <sub>16</sub> " × 2 <sup>1</sup> / <sub>2</sub> " × 16'
351PGI85 (1462113)	<sup>11</sup> / <sub>16</sub> " × 2¹/ <sub>2</sub> " × 85"
	PFJ
351D (1462107)	$^{11}\!/_{16}\text{"}\times21\!/_{\!2}\text{"}\times\text{RL}$
351DI85 (1462108)	$^{11}\!/_{16}\text{"}\times2^{1}\!/_{2}\text{"}\times85\text{"}$
	PIN



STOCK CODE 444M (1382837)	11/16" × 31/2" × 15
	MDF/UL
444PGI86 (1462183)	<sup>11</sup> / <sub>16</sub> " × 3½" × 86"
444PG (1382838)	<sup>11</sup> / <sub>16</sub> " × 3½" × 15'
	PFJ
444D (1462178)	<sup>11</sup> / <sub>16</sub> " × 31/ <sub>2</sub> " × RL
,	PIN



9750M (1383094)	11/16" × 31/2" × 16'  MDF/UL
<b>9750P</b>	<sup>11</sup> / <sub>16</sub> " × 3½" × 16'
(1473319)	PFJ




\$TOCK CODE DIMENSIONS 472PG (1382867) 472PG185 (1462206) \$\gamma\_1\epsilon^2 \times 2\gamma\_2\cdot \times 2\gamma\_2\cdot \times 85\cdot \times 2\gamma\_2\cdot \times 2\gamma\_2\cdot \times 85\cdot \times 2\gamma\_2\cdot \times 2\gamma\_2\cdot \times 85\cdot \times 2\gamma\_2\cdot \times 2\gamma\_2\gamma\_2\gamma\_2\gamma\_2\gamma\_2\gamma\_2\gamma\_2\gamma\_2\gamma\_2\gamma\_2\gamma\_2\gamma\_2\gamma\_2\gamm

472D %16" × 2½" × RL




STOCK CODE DIMENSIONS  $452P \\ \text{(1382857)} \\ \text{$^{11}/_{16}$"} \times 2^{1}/_{2}$" \times 16$"}$ 

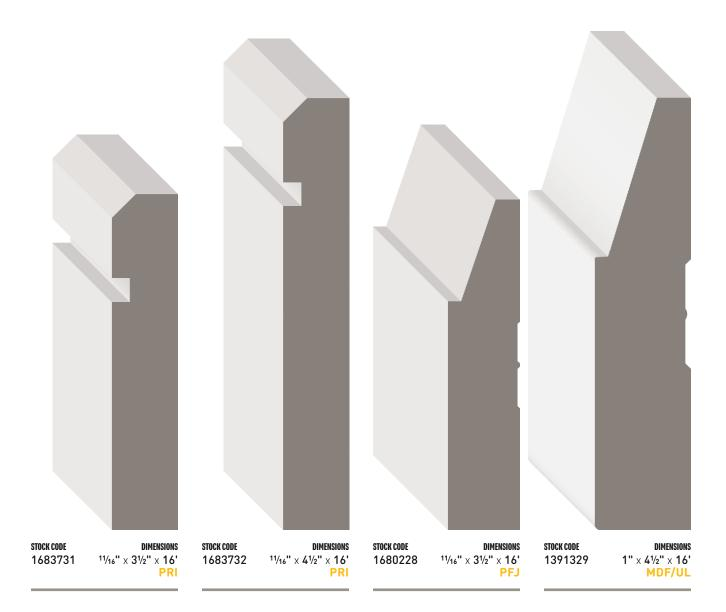
STOCK CODE 412P (1382811)




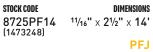
STOCK CODE DIMENSIONS 412P 11/16" × 31/2" × 16' 1382811)


#### **CASINGS**











366MF16 (1462135)	%16" × 21/4" × 16'
	MDF/UL
366PF14 (1462136)	$^{11}\!/_{16}"\times2^{1}\!/_{4}"\times14"$
366PI85 (1394463)	<sup>11</sup> / <sub>16</sub> " × 2¹/ <sub>4</sub> " × 85"
	PFJ
<b>366</b> [1382766]	<sup>11</sup> / <sub>16</sub> " × 2¹/₄" × RL
366F07 (1382767)	$^{11}\!/_{16}"\times2^{1}\!/_{4}"\times7"$
	PIN



<b>361M</b> (1674153)	%16" × 21/2" × 16' MDF/UL
<b>361P</b> (1382759)	<sup>11</sup> / <sub>16</sub> " × 2 <sup>1</sup> / <sub>2</sub> " × 16'
<b>361</b> (1462123)	11/16" × 21/2" × RL PIN



361WM (1382763)	%16" × 3½" × 16'  MDF/UL
<b>361WP</b> (1382764)	5/8" × 37/16" × 16' PFJ







STOCK CODE 331WP (1382731)	DIMENSIONS $5\%$ " $\times$ $37\%$ 16" $\times$ 16'
(1002701)	PFJ

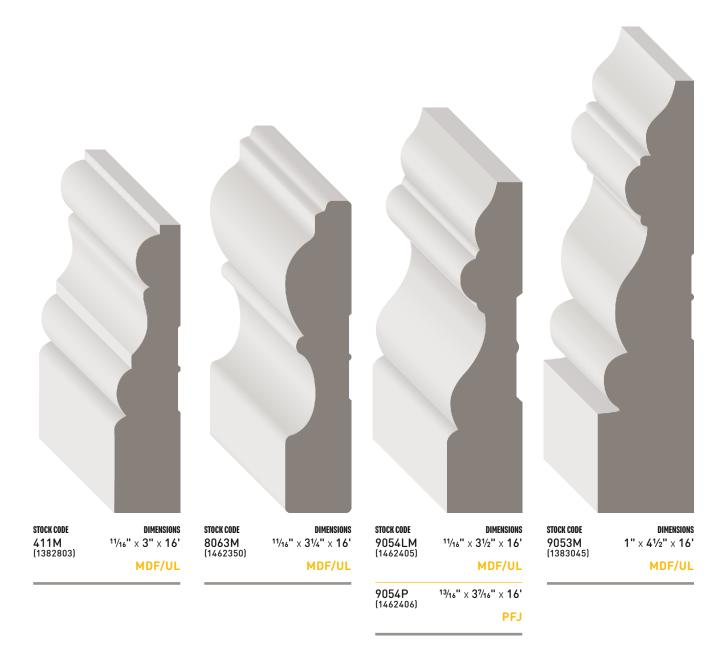



8753WP (1462387)	<sup>11</sup> / <sub>16</sub> " × 2 <sup>1</sup> / <sub>2</sub> " × 14'
	PFJ
8753WD (1462385)	11/16" × 21/2" × RL
	PIN

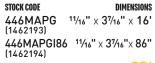


8753WWP (1462390)	<sup>11</sup> / <sub>16</sub> " × 3 <sup>1</sup> / <sub>2</sub> " × 16
	PFJ
8753WWD (1462389)	11/16" × 31/2" × RL
	PIN

#### **CASINGS**







PFJ

446MAD 11/16" × 37/16" × RL PIN

THE CODE

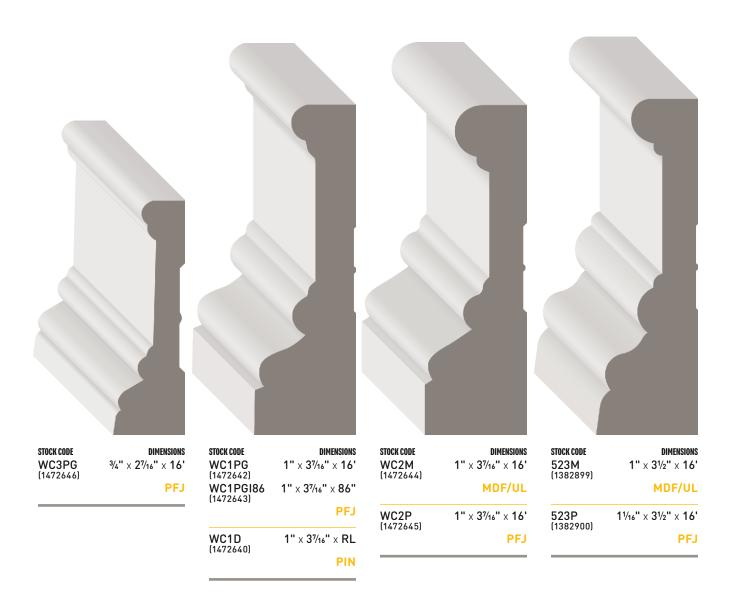
STOCK CODE	DIMENSIONS
<b>446M</b> (1462190)	<sup>11</sup> / <sub>16</sub> " × 3½" × 15
	MDF/UL
<b>446PG</b> (1462195)	<sup>11</sup> / <sub>16</sub> " × 3½" × 16
446PGI86 (1462197)	<sup>11</sup> / <sub>16</sub> " × 3 <sup>1</sup> / <sub>2</sub> " × 86'
	PFJ



97M (1383100)	1" × 3½" × 16'
	MDF/UL
<b>97P</b> (1383101)	11/16" × 31/2" × 16'
	PFJ



STOCK CODE	DIMENSIONS
535M (1382906)	11/16" × 31/2" × 16'
	MDF/UL

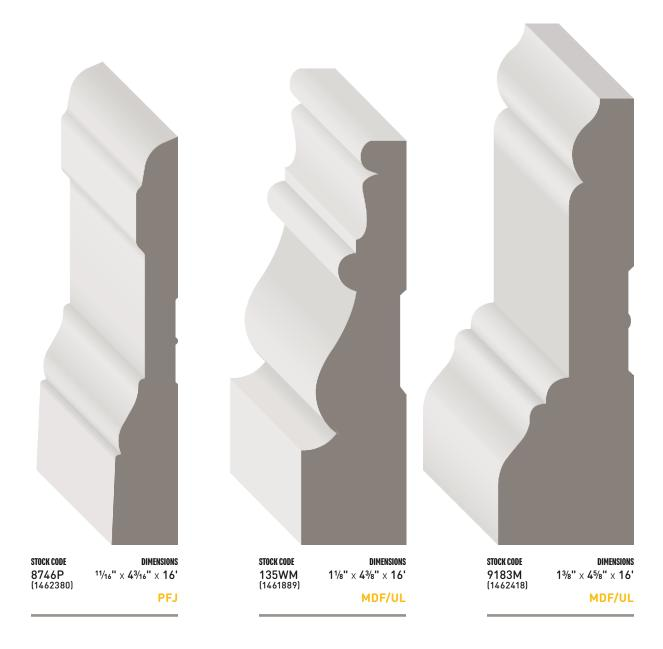









#### **CASINGS**



# **COVES**


Coves are commonly used to soften the transition on inside corners but may be used for a wide range of applications.



STOCK CODE 1393426	01MENSIONS 19/16" × 25%" × 16' PFJ
82D (1462352)	%16" × 25%8" × RL
84D (1462366)	$\%16" \times 21\%" \times RL$
85D (1462376)	%16" × 13/4" × RL
86D (1462377)	%16" × 15%" × RL
	PIN




DIMENSIONS  11/16" × 11/16" × RL  0	STOCK CODE 1000 (1461741)
<sup>11</sup> / <sub>16</sub> " × <sup>11</sup> / <sub>16</sub> " × 16' PFJ	100P (1461743)
11/16" × 11/16" × RL 1/2" × 1/2" × RL PIN	100D (1461740) 101D (1461745)




960 (1462449)	DIMENSIONS $^{5}\!\!/8$ " $ imes$ $^{3}\!\!/4$ " $ imes$ RL
	0
92P (1462430)	³¼" × <sup>7</sup> /8" × 16'
	PFJ
93D (1462433)	3/4" × 3/4" × RL
94D (1462442)	<sup>11</sup> / <sub>16</sub> " × 1 ½" × RL
95D (1462447)	<sup>11</sup> / <sub>16</sub> " × <sup>7</sup> / <sub>8</sub> " × RL
96D (1462448)	5/8" × 3/4" × RL
	PIN

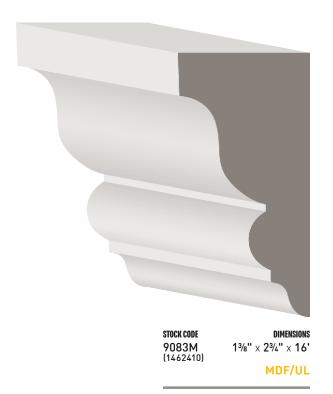
# **CROWNS**

Cap off your look with the perfect crown. A great crown is the royal wrap-up of all your moulding decisions.

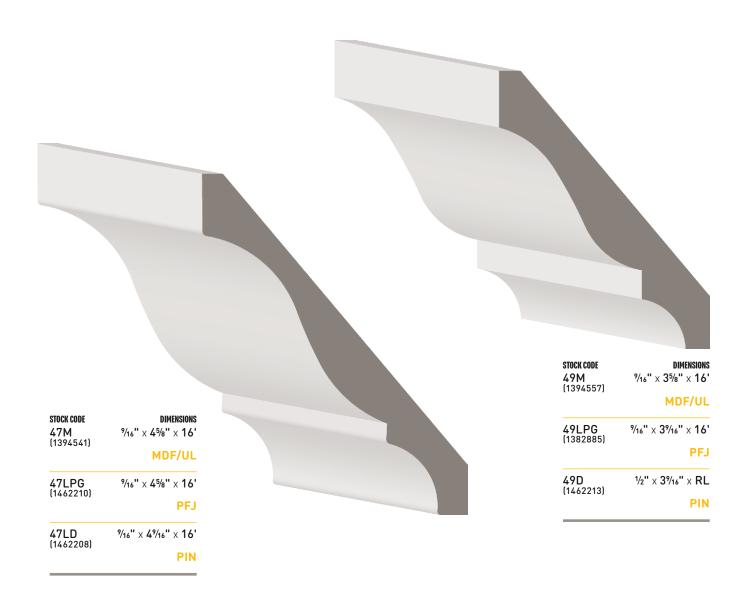




PFJ




DIMENSIONS		
<sup>9</sup> / <sub>16</sub> " × 2 <sup>9</sup> / <sub>8</sub> " × 16		
MDF/UL		
%16" × 25/8" × 16'		
PEI		
$\%16" \times 2\%" \times RL$		
PIN		
	%16" × 25%" × 16'  MDF/UL  %16" × 25%" × 16'  PFJ  %16" × 23%" × RL	%16" × 25%" × 16'  MDF/UL  %16" × 25%" × 16'  PFJ  %16" × 23/4" × RL



Images shown represent the standard profile shape and size. Images and dimensions are nominal.


#### **CROWNS**






Images shown represent the standard profile shape and size. Images and dimensions are nominal.














# **CROWNS** STOCK CODE DIMENSIONS <sup>11</sup>/<sub>16</sub>" × 5<sup>1</sup>/<sub>4</sub>" × 16' PFJ 1680235 STOCK CODE DIMENSIONS 1680234 $1"\times7"\times16"$

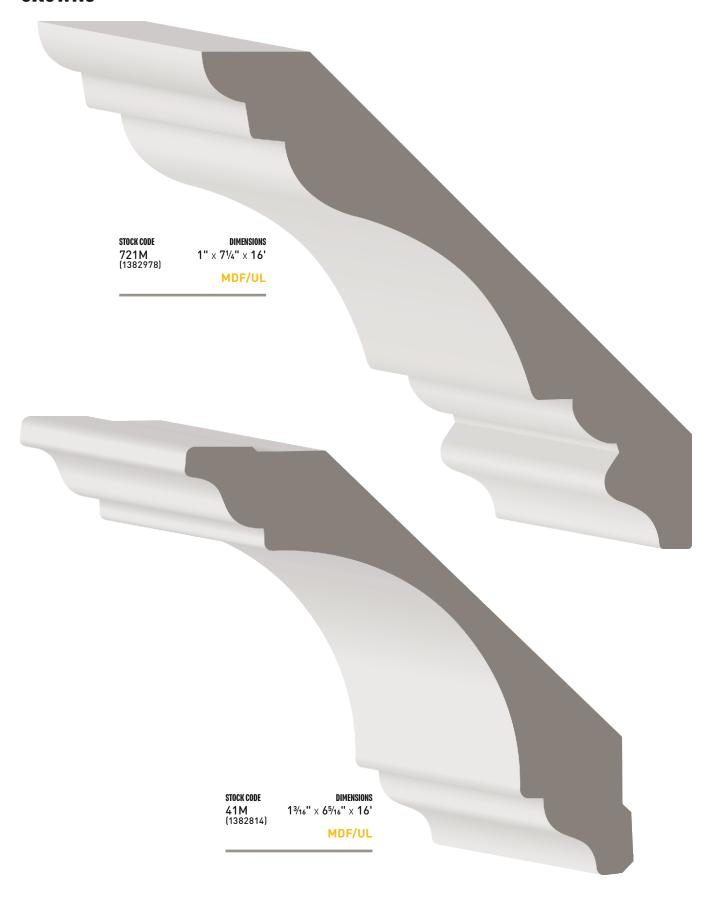















## **DOOR STOPS**

The door stop mouldings are attached to the door jamb on both sides and at the top. It is where the door comes to a rest when it is closed, stopping the door from moving any further and covering the gap that would otherwise appear between the door and the jambs.



<b>886P</b> (1383036)	DIMENSIONS 3/8" × 13/8" × 16' PFJ
876 (1522221)	7/16" × 13/8" × RL
886 (1462392)	3/8" × 13/8" × RL
(1402072)	PIN



STOCK CODE	DIMENSIONS
856 (1462371)	3/8" × 13/8" × RL
(	PIN



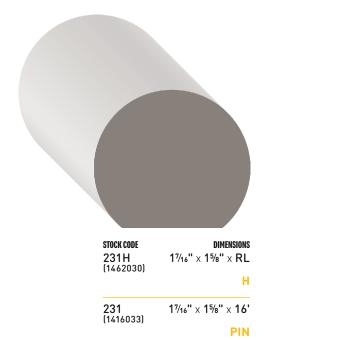
STOCK CODE	DIMENSIONS
901D	<sup>7</sup> / <sub>16</sub> " × 4¹/₄" × RL
(1462396)	
913D	$\%$ " $\times$ 2½" $\times$ RL
(1462414)	
915D	3/8" × 15/8" × RL
(1462415)	
917LD	3/8" × 15/16" × RL
(1462417)	
	PIN




946P (1383073) 946PF07 (1383074)	%" × 1%" × 16' %" × 1%" × 7' PFJ
946 (1522341) 946F07 (1383071)	%" × 1%" × RL %" × 1%" × 7' PIN

## **HAND RAILS**

Hand rails provide safety and support.







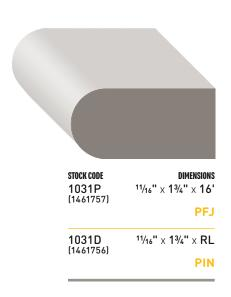



## **NOSING**

The usually rounded edge of a stair tread that projects over the riser.










## **PANEL MOULDS**

The use of panel or picture moulding can be an effective and inexpensive way to frame wall paneling, paper or fabric, and add interest to walls.



**STOCK CODE 186D** (1461976)  $^{3}\!\!/\!\!s"\times 1"\times RL$ 

PIN









**STOCK CODE 217P**(1462023)

DIMENSIONS  $^{11}\!/_{16}"\times1^{3}\!/_{4}"\times16"$ 

PFJ

217D (1462021)

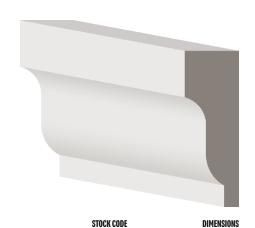
PIN

<sup>11</sup>/<sub>16</sub>" × 1<sup>3</sup>/<sub>4</sub>" × RL

PIN

PIN

### **PANEL MOULDS**



STOCK CODE 210P (1382653)

 $^{11}\!/_{16}"\times15\!/\!\!s"\times16"$ 

PFJ

210LD (1472920)


<sup>21</sup>/<sub>32</sub>" × 1<sup>11</sup>/<sub>32</sub>" × RL

1684257 11/16" × 23/16" × 8'-16'



1683738

11/8" × 21/4" × 16' PRI





216D (1462020)  $^{11}\!/_{16}\text{"}\times11\!/_{\!2}\text{"}\times\text{RL}$ **PIN** 



215D (1462019)

 $^{11}\!\!/_{16}\text{"}\times13\!\!/_{4}\text{"}\times\text{RL}$ 

PIN


## **SHIPLAPS**

A wall paneling treatment made from wide wooden boards installed horizontally to create a rustic, cottage or coastal look.



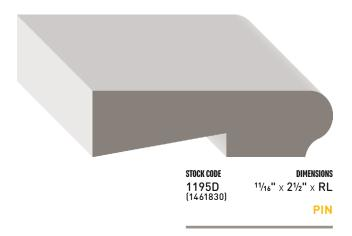
## **WAINSCOT**

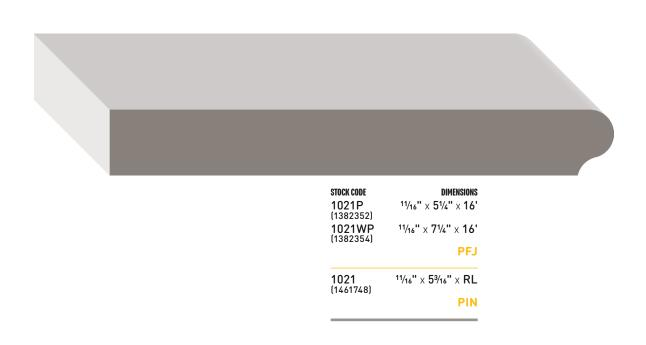
Trimwork installed in the area below a chair rail. Numerous options are available including raised panel, shadow box and beaded. Combined with a chair rail and baseboard, wainscoting creates a dramatic look in any room.




## **STOOLS**

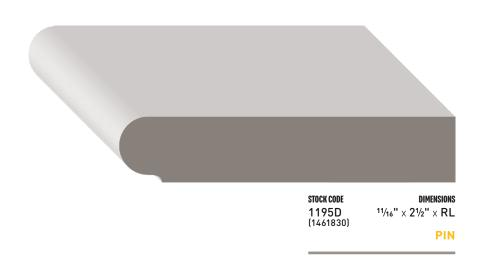
A trim or casing applied immediately below the window sill.








\$TOCK CODE DIMENSIONS
1151D 11/16" × 41/4" × RL
1152D 11/16" × 31/2" × RL
(1461823) PIN



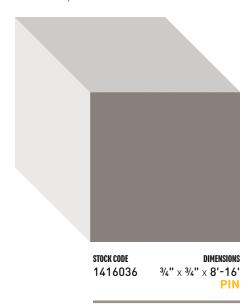
#### **ASTRAGALS**

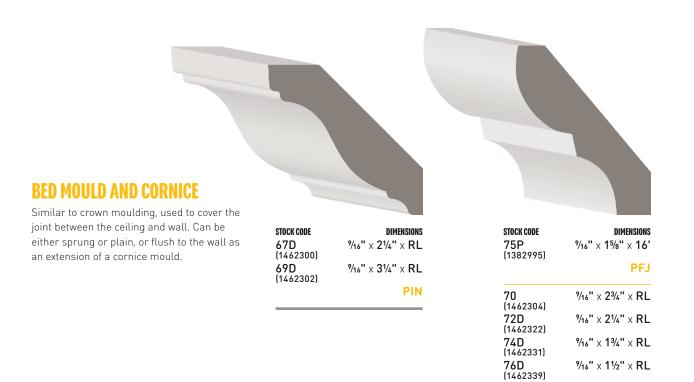
An astragal is commonly used to seal between a pair of doors. The astragal closes the clearance gap. The vertical moulding attaches to a stile on one of a pair of doors against which the other door strikes or closes.



#### **BALUSTERS**

Used almost exclusively with the top and bottom porch rails.






**PIN** 

#### **BRICK MOULDS**

A brick mould is mainly used as exterior casing around doors. The most common size is 2"; however, 1 1/2" and 1 1/4" sizes are available. Brick moulds can also be used in place of a crown and as a transition under window sills.

<b>STOCK CODE</b> <b>180P</b> (1382605)	DIMENSIONS 11/4" × 2" × 17' PFJ
180D (1461971)	11/4" × 2" × RL
(1401771)	PIN




#### **CHAIR RAILS**

The chair rail runs along the wall, parallel with the baseboard. Adding a refined decor to any space, it's the subtle choice that makes a big impact. The chair rail perfectly complements a wainscot design.



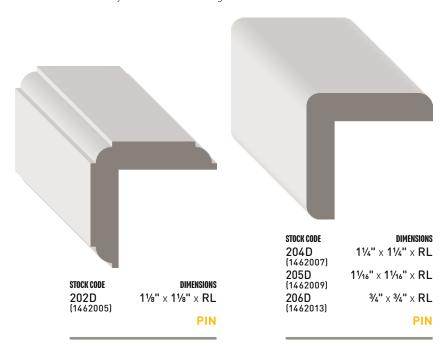
<b>370P</b> (1382796)	DIMENSIONS $^{11}\!\!/_{16}$ " $ imes$ $2^{5}\!\!/_{8}$ " $ imes$ $16^{\circ}$
390D (1462150)	<sup>11</sup> /16" × <b>2</b> 5/8" × RL
(1402100)	PIN



STOCK CODE	DIMENSIONS
300P (1382712)	11/16" × 3" × 16'
(11111)	PFJ

#### **CORNER GUARDS**

Corner guards are used to protect the outside edges of the wall from damage and abrasion. Corner guards come in a wide variety of sizes and detailing.



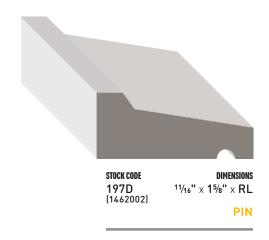
#### **GLASS BEADS**

Narrow wood strips or moulding used for edging against a door or window sash, or to secure glass panels to doors and windows.



#### **DRIP CAPS**

Applied over exterior window and door frames to keep water or moisture from seeping under the siding. Drip caps also direct water away from window glass. Drip caps may also be called sills.



#### **MULLIONS**

The upright or vertical member dividing the panels in a door. A mullion is also the vertical member of a sash, window or door frame between openings in a multiple opening frame.




#### **QUARTER ROUNDS**

Quarter rounds come in several sizes and serve a variety of functions. They are most often used with baseboards.



DIMENSIONS 11/16" × 11/16" × 16	STOCK CODE 106P (1682398)	
LVL	,,,,,,,,,,,,,,,,,,,,,,,,,,,,,,,,,,,,,,,	
11/16" × 11/16" × RL	103D (1461759)	
3/4" × 3/4" × RL	105D (1461761)	
<sup>11</sup> / <sub>16</sub> " × <sup>11</sup> / <sub>16</sub> " × RL	106 (1461763)	
1/2" × 1/2" × RL	108D (1461769)	
3/8" × 3/8" × RL	109D (1461772)	
1/4" × 1/4" × RL	110D (1461774)	
PIN	(1401774)	



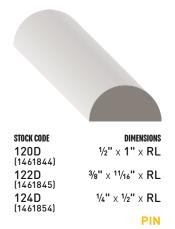
\$TOCK CODE 232H (1010656) 233H (1484599)	DIMENSIONS $11/2"\times11/2"\times RL$ $15/16"\times15/16"\times RL$ H
233 (1416035)	15/16" × 15/16" × RL
(1410033)	PIN

#### **FULL ROUNDS**

Full rounds are used for numerous purposes and projects. Some of the more common uses are closet poles, curtain rods and towel rods.


#### **HALF ROUNDS**

A cross section of a half round looks like a half circle and is used primarily as decorative trim. It works well as a trim piece for wallpaper or to add a decorative pattern to flat panels. This profile can also be used to put a rounded edge on various shelving.



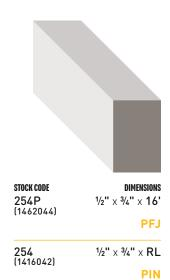
#### **LATTICE**

A thin strip of flat moulding commonly used to hide seams and edges.



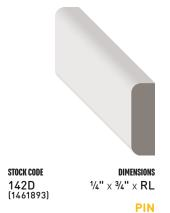
STOCK CODE	DIMENSIONS
265LD (1462051)	1/4" × 21/4" × RL
<b>265D</b> (1462050)	1/4" × 13/4" × RL
<b>266D</b> (1462052)	1/4" × 15/8" × RL
<b>267D</b> (1462054)	1/4" × 13/8" × RL
268D (1462055)	1/4" × 11/8" × RL
	PIN


Squares are used in the framing of shelves and cabinets, or are used to build up other profiles. Its uses are mostly utilitarian.



#### **SCREEN MOULDS**

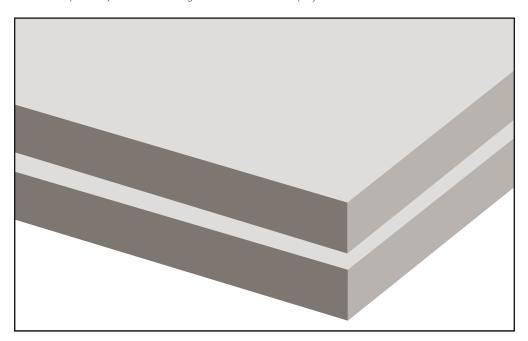
A very versatile profile; screen mould fits a wide variety of needs and uses. Traditionally used to hold mesh screening into wood screens, it also works well as edge trim on various shelving or wood trim for wallpaper.





#### **SHEET GOODS**

Versatile flat boards that are available in various wood species or substrates; primarily used for building construction or other projects.



\$TOCK CODE DIMENSIONS
FFUL12 (1327802)
FFUL34 (1327803)
FF33410 (1472557)

\$\$MDF/UL\$

#### **WAINSCOT CAPS**

A wainscot cap is used to finish the top edge of a wainscot wall treatment. It may also be used as one component of a larger chair rail profile.


STOCK CODE DIMENSIONS 293  $^{15/16}$ "  $\times$   $1^{5/8}$ "  $\times$  RL PIN



## **FLAT STOCK**

Finished boards come in either S4S (Surfaced 4 Sides) or S3S (Surfaced 3 Sides) and are used for a multitude of purposes, including shelving, window ledges, base, casing, etc.

STOCK CODE	THICKNESS	HEIGHT	LENGTH	SPECIES
14S4SMAP (1521326)	3/4"	3-1/2"	RL	MAP
16S4SMAP (1472847)	3/4"	5-1/2"	RL	MAP
18S4SMAP (1521447)	3/4"	7-1/4"	RL	MAP
14S4SM (1382516)	3/4"	3-1/2"	16'	MDF/UL
16S4SM (1382579)	3/4"	5-1/2"	16'	MDF/UL
18S4SM (1382620)	3/4"	7-1/4"	16'	MDF/UL
110S4SM (1484147)	3/4"	9-1/4"	16'	MDF/UL
112S4SM (1382417)	3/4"	11-1/4"	16'	MDF/UL
14S4SOU0816 (1382525)	3/4"	3-1/2"	8'-16'	0
16S4SOUE (1472857)	3/4"	5-1/4"	8'-16'	0
16S4S0U0816 (1004234)	3/4"	5-1/2"	8'-16'	0
18S4SOUE (1472891)	3/4"	7-1/4"	8'-16'	0
18S4S0U0816 (1382628)	3/4"	7-1/4"	8'-16'	0
110S4SOUE (1472689)	3/4"	9-1/4"	8'-16'	0
110S4S0U0816 (1382399)	3/4"	9-1/4"	8'-16'	0
112S4SOUE (1472711)	3/4"	11-1/4"	8'-16'	0
112S4S0U0816 (1382424)	3/4"	11-1/4"	8'-16'	0
343S4SP (1462092)	3/4"	2-1/2"	16'	PFJ
344S4SP (1382734)	3/4"	3-1/2"	16'	PFJ
345S4SP (1462098)	3/4"	4-1/2"	16'	PFJ
346S4SP (1382738)	3/4"	5-1/2"	16'	PFJ
348S4SP (1382740)	3/4"	7-1/4"	16'	PFJ
3410S4SP (1382732)	3/4"	9-1/4"	16'	PFJ
3412S4SP (1382733)	3/4"	11-1/4"	16'	PFJ
544S4SP (1382918)	1-1/16"	3-1/2"	16'	PFJ
546S4SP (1382924)	1-1/16"	5-1/2"	16'	PFJ
548S4SP (1382926)	1-1/16"	7-1/4"	16'	PFJ
5410S4SP (1382912)	1-1/16"	9-1/4"	16'	PFJ
5412S4SP (1382915)	1-1/16"	11-1/4"	16'	PFJ



STOCK CODE	THICKNESS	HEIGHT	LENGTH	SPECIES
14S4SP0PE (1461909)	3/4"	3-1/2"	8'-16'	POP
14S4SP0PU0816 (1382536	5) 3/4"	3-1/2"	8'-16'	POP
15S4SPOPE (1461921)	3/4"	4-1/2"	8'-16'	POP
15S4SP0PU0816 (1472818	3) 3/4"	4-1/2"	8'-16'	POP
16S4SPOPE (1461959)	3/4"	5-1/2"	8'-16'	POP
16S4SP0PU0816 (1382597	7) 3/4"	5-1/2"	8'-16'	POP
16S4SP0PU1216 (1382598	3) 3/4"	5-1/2"	12'-16'	POP
18S4SPOPE (1461990)	3/4"	7-1/4"	8'-16'	POP
18S4SP0PU0816 (1382638	3) 3/4"	7-1/4"	8'-16'	POP
18S4SP0PU1216 (1382639	9) 3/4"	7-1/4"	12'-16'	POP
110S4SPOPE (1461787)	3/4"	9-1/4"	8'-16'	POP
110S4SP0PU0816 (1472696	5) 3/4"	9-1/4"	8'-16'	POP
110S4SP0PU1216 (1382410	0) 3/4"	9-1/4"	12'-16'	POP
112S4SP0PE (1461812)	3/4"	11-1/4"	8'-16'	POP
112S4SP0PU0816 (1382435	5) 3/4"	11-1/4"	8'-16'	POP
112S4SP0PU1216 (1382436	5) 3/4"	11-1/4"	12'-16'	POP
544S4SPOP (1462247)	1-1/16"	3-1/2"	RL	POP
546S4SPOP (1462257)	1-1/16"	5-1/2"	RL	POP
548S4SPOP (1462264)	1-1/16"	7-1/4"	RL	POP
14S4SPRI (1484401)	3/4"	3-1/2"	16'	PRI
16S4SPRI (1472867)	3/4"	5-1/4"	16'	PRI
18S4SPRI (1472901)	3/4"	7-1/4"	16'	PRI
110S4SPRI (1472698)	3/4"	9-1/4"	16'	PRI
3412S4SPOPP (1472993)	3/4"	11-1/4"	16'	PRI



## **SPARTAN EXTREME LOSP**

The Spartan Xtreme paint protection system is designed for extreme performance. It restricts the rate of moisture uptake by the substrate making it great for both interior and exterior applications.

Finished S4S boards are used for a multitude of purposes including, window ledges, shelving, base, casing, etc.


STOCK CODE	THICKNESS	HEIGHT	LENGTH	SPECIES
1692755	23/32"	2-1/2"	16'	PFJ
1692756	23/32"	3-1/2"	16'	PFJ
1692757	23/32"	4-1/2"	16'	PFJ
1692758	23/32"	5-1/2"	16'	PFJ
1692759	23/32"	7-1/4"	16'	PFJ
1692760	23/32"	9-1/4"	16'	PFJ
1692761	23/32"	11-1/4"	16'	PFJ
1692768	1-1/16"	3-1/2"	16'	PFJ
1692769	1-1/16"	4-1/2"	16'	PFJ
1692770	1-1/16"	5-1/2"	16'	PFJ
1692771	1-1/16"	7-1/4"	16'	PFJ
1692772	1-1/16"	9-1/4"	16'	PFJ
1692773	1-1/16"	11-1/4"	16'	PFJ

## BORN IN AUSTRALIA, PERFECT FOR THE USA

Spartan Xtreme has been in the USA for over 10 years and was the first brand to offer a "guaranteed not to rot for 30 years" product to the USA exterior wood market. Spartan Xtreme offers an extensive range of boards and moulding which come with the Spartan Xtreme 30 year warranty against rot, decay, and insect attack. Produced using Radiata Pine, one of the world's truly renewable resources, combined with innovative treatment technologies and our patented priming and top coat system, Spartan Xtreme is the ultimate in exterior above ground wood products.

## SPARTAN XTREME FEATURES

- Defect Free Radiata Pine
- Manufactured from sustainably managed Radiata Pine
- Exterior Glue System meets ASTM D5572 and D5751
- Guaranteed not to rot for 30 years
- Coated with a proprietary paint system designed to work specifically with LOSP treated material
- New top coat technology protects Spartan Xtreme after installation from the elements for 6 months prior to application
- Low embodied energy compared to alternate products



## **JAMBS**

The top and two sides of a door or window frame that contact the door or sash: top jamb and side jambs. The most common size for interior use is 11/16" thick by 4-9/16" wide.

STOCK CODE	THICKNESS	HEIGHT	LENGTH	SPECIES
DRDJ48058P (1472548)	1-7/32"	4-5/8"	82-1/8"	PFJ
DRDJ478855P (1393336)	1-7/32"	4-7/8"	86-3/4"	PFJ
DRDJ6855P (1472551)	1-7/32"	6-5/8"	84"	PFJ
FJS481PV (1393277)	11/16"	4-9/16"	81"	PIN
FJS4815PL (1393273)	11/16"	4-5/8"	82-11/16"	PFJ
FJS481P (1393276)	11/16"	4-5/8"	16'	PFJ
FJS478855PL (1483431)	11/16"	4-7/8"	85-1/2"	PFJ
FJS6815PL (1393284)	11/16"	6-5/8"	82-11/16"	PFJ
SJS48858P (1483508)	1-1/16"	4-5/8"	82"	PFJ
SJS48458WP (1483507)	1-1/16"	4-5/8"	86-1/16"	PFJ

JAMB PREFIX CODE:

SR Single Rabbeted Jamb

**DR** Double Rabbeted Jamb

FJS Flat Jambs SJS Split Jambs

METRIE.COM

## **INDEX**

STOCK CODE	PROFILE TYPE	DIMENSIONS	SPECIES	PAGE
1323956	Baseboard	9/16" x 5-1/2" x RL	MDF/UL	13
1326328	Crown	1-1/4" x 6-1/4" x 16"	MDF/UL	42
1326331	Crown	1-1/4" x 7-3/4" x 16'	MDF/UL	42
1382349	Stool	<sup>11</sup> / <sub>16</sub> " x 3- <sup>1</sup> / <sub>2</sub> " x 16'	PFJ	57
1382822	Baseboard	<sup>9</sup> /16" x 3-1/2" x 16'	PFJ	9
1390847	Casing	<sup>3</sup> / <sub>4</sub> " x 3- <sup>1</sup> / <sub>2</sub> " x 16'	MDF/UL	24
1391329	Casing	1" x 4-1/2" x 16'	MDF/UL	25
1393426	Cove	<sup>9</sup> /16" x 2- <sup>5</sup> /8" x 16'	PFJ	33
1416036	Baluster	3/4" x 3/4" x 8'-16'	PIN	58
1640112	Shiplap	<sup>3</sup> /4" x 7- <sup>1</sup> /4" x 16'	MDF/UL	55
1677797	Shiplap	<sup>21</sup> / <sub>32</sub> " x 5- <sup>1</sup> / <sub>2</sub> " x 16'	PFJ	55
1677801	Shiplap	<sup>21</sup> / <sub>32</sub> " x 7- <sup>1</sup> / <sub>4</sub> " x 16'	PFJ	55
1680226	Crown	1-3/16" x 5-1/4" x 16'	PFJ	41
1680227	Crown	1-3/16" x 6-3/4" x 16'	PFJ	41
1680228	Casing	<sup>11</sup> / <sub>16</sub> " x 3- <sup>1</sup> / <sub>2</sub> " x 16'	PFJ	25
1680231	Baseboard	9/16" x 5-1/2" x 16'	PFJ	15
1680232	Baseboard	<sup>9</sup> /16" x 7- <sup>1</sup> /4" x 16'	PFJ	15
1680233	Architrave	1-1/2" x 5-1/2" x 16'	PFJ	6
1680234	Crown	1" x 7" x 16'	PFJ	43
1680235	Crown	<sup>11</sup> / <sub>16</sub> " x 5- <sup>1</sup> / <sub>4</sub> " x 16'	PFJ	43
1680236	Casing	<sup>21</sup> / <sub>32</sub> " x 4- <sup>1</sup> / <sub>2</sub> " x 16'	PFJ	24
1680237	Casing	<sup>11</sup> / <sub>16</sub> " x 3- <sup>1</sup> / <sub>2</sub> " x 16'	PFJ	24
1680238	Baseboard	<sup>19</sup> / <sub>32</sub> " x 7- <sup>1</sup> / <sub>4</sub> " x 16'	PFJ	13
1683724	Back Band	1-1/16" x 1-1/16" x 16'	PRI	7
1683729	Back Band	1-1/16" x 1-1/16" x 16'	PRI	7
1683730	Baseboard Sh	oe 5/8" x 1" x 16'	PRI	19
1683731	Casing	<sup>11</sup> / <sub>16</sub> " x 3- <sup>1</sup> / <sub>2</sub> " x 16'	PRI	25
1683732	Casing	<sup>11</sup> / <sub>16</sub> " x 3- <sup>1</sup> / <sub>2</sub> " x 16'	PRI	25
1683733	Baseboard	<sup>9</sup> / <sub>16</sub> " x 5- <sup>1</sup> / <sub>2</sub> " x 16'	PRI	13
1683734	Baseboard	9/16" x 7-1/2" x 16'	PRI	13
1683735	Crown	1-1/16" x 5-1/4" x 16'	PRI	39
1683736	Crown	1-1/16" x 7-1/4" x 16'	PRI	39
1683737	Crown	1-1/8" x 5-1/4" x 16'	PRI	44
1683738	Panel Mould	1-1/8" x 2-1/4" x 16"	PRI	54
1683739	Baseboard	<sup>9</sup> /16" x 5-1/4" x 16'	PRI	14
1683740	Baseboard	<sup>9</sup> /16" x 7- <sup>1</sup> /4" x 16'	PRI	14
1683741	Crown	1-1/8" x 7-1/4" x 16'	PRI	44
1684257	Panel Mould	1-1/16" x 2-3/16" x 8'-16'	PIN	54
1684706	Nosing	1/2" x 1-3/8" x 8'-16'	PIN	52
1684707	Baseboard Ca	p <sup>11</sup> / <sub>16</sub> " x 1- <sup>3</sup> / <sub>8</sub> " x 8'-16'	PIN	18
1684708	Nosing	7/16" x 3/4" x 8'-16'	PIN	52
1684709	Baseboard Ca		PIN	20
1690347	Base Cap	3/4" x 1-1/16" x 16'	PRI	19
1692296	Shiplap	1/2" x 5-1/2" x 16'	СОМ	55
1692299	Shiplap	1/2" x 7-1/4" x 16'	СОМ	55
1692755	Flat Stock	<sup>23</sup> / <sub>32</sub> " x 2- <sup>1</sup> / <sub>2</sub> " x 16'	PFJ	65
1692756	Flat Stock	<sup>23</sup> / <sub>32</sub> " x 3- <sup>1</sup> / <sub>2</sub> " x 16'	PFJ	65
1692757	Flat Stock	<sup>23</sup> / <sub>32</sub> " x 4- <sup>1</sup> / <sub>2</sub> " x 16'	PFJ	65
1692758	Flat Stock	<sup>23</sup> / <sub>32</sub> " x 5- <sup>1</sup> / <sub>2</sub> " x 16'	PFJ	65
1692759	Flat Stock	<sup>23</sup> / <sub>32</sub> " x 7- <sup>1</sup> / <sub>4</sub> " x 16'	PFJ	65
1692760	Flat Stock	<sup>23</sup> / <sub>32</sub> " x 9- <sup>1</sup> / <sub>4</sub> " x 16'	PFJ	65
10/2/00	i idi Jiuck	/32 A /= /4 X 10	1 (2)	- 03

STOCK CODE	PROFILE TYPE	DIMENSIONS	SPECIES	PAGE
1692761	Flat Stock	<sup>23</sup> / <sub>32</sub> " x 11- <sup>1</sup> / <sub>4</sub> " x 16'	PFJ	65
1692768	Flat Stock	1-1/16" x 3-1/2" x 16'	PFJ	65
1692769	Flat Stock	1-1/16" x 4-1/2" x 16'	PFJ	65
1692770	Flat Stock	1-1/16" x 5-1/2" x 16'	PFJ	65
1692771	Flat Stock	1-1/16" x 7-1/4" x 16'	PFJ	65
1692772	Flat Stock	1-1/16" x 9-1/4" x 16'	PFJ	65
1692773	Flat Stock	1-1/16" x 11-1/4" x 16'	PFJ	65
100D (1461740)	Cove	<sup>11</sup> /16" x <sup>11</sup> /16" x RL	PIN	33
1000 (1461741)	Cove	11/16" x 11/16" x 8'-16'	0	33
100P (1461743)	Cove	<sup>11</sup> /16" x <sup>11</sup> /16" x 16'	PFJ	33
101D (1461745)	Cove	1/2" x 1/2" x RL	PIN	33
1021 (1461748)	Stool	11/16" x 5-3/16" x RL	PIN	56
1021P (1382352)	Stool	<sup>11</sup> / <sub>16</sub> " x 5- <sup>1</sup> / <sub>4</sub> " x 16'	PFJ	56
1021WP (1382354)	Stool	<sup>11</sup> / <sub>16</sub> " x 7- <sup>1</sup> / <sub>4</sub> " x 16'	PFJ	56
1031D (1461756)	Nosing	5/8" x 1-3/4" x RL	PIN	52
1031P (1461757)	Nosing	<sup>11</sup> / <sub>16</sub> " x 1- <sup>3</sup> / <sub>4</sub> " x RL	PFJ	52
103D (1461759)	Quarter Round	1-1/16" x 1-1/16" x RL	PIN	61
105D (1461761)	Quarter Round	3/4" x 3/4" x RL	PIN	61
106 (1461763)	Quarter Round	<sup>11</sup> /16" x <sup>11</sup> /16" x RL	PIN	61
106P (1682398)	Quarter Round	11/16" x 11/16" x 16'	LVL	61
108D (1461769)	Quarter Round	1/2" x 1/2" x RL	PIN	61
109D (1461772)	Quarter Round	3/8" x 3/8" x RL	PIN	61
110D (1461774)	Quarter Round	1/4" x 1/4" x RL	PIN	61
110S4SM (1484147)	Flat Stock	<sup>23</sup> / <sub>32</sub> " x 9- <sup>1</sup> / <sub>4</sub> " x 16'	MDF/UL	65
110S4S0U0816 (1382399)	Flat Stock	3/4" x 9-1/4" x 8'-16'	0	65
110S4SOUE (1472689)	Flat Stock	3/4" x 9-1/4" x 8'-16'	0	65
110S4SP0PE (1461787)	Flat Stock	3/4" x 9-1/4" x 8'-16'	POP	65
110S4SP0PU0816 (1472696)	Flat Stock	3/4" x 9-1/4" x 8'-16'	POP	65
110S4SP0PU1216 (1382410)	Flat Stock	3/4" x 9-1/4" x 12'-16'	POP	65
110S4SPRI (1472698)	Flat Stock	3/4" x 9-1/4" x 16'	PRI	65
112S4SM (1382417)	Flat Stock	<sup>23</sup> / <sub>32</sub> " x 11- <sup>1</sup> / <sub>4</sub> " x 16'	MDF/UL	65
112S4S0U0816 [1382424]	Flat Stock	<sup>3</sup> / <sub>4</sub> " x 11- <sup>1</sup> / <sub>4</sub> " x 8'-16'	0	65
112S4SOUE (1472711)	Flat Stock	<sup>3</sup> / <sub>4</sub> " x 11- <sup>1</sup> / <sub>4</sub> " x 8'-16'	0	65
112S4SPOPE (1461812)	Flat Stock	<sup>3</sup> / <sub>4</sub> " x 11- <sup>1</sup> / <sub>4</sub> " x 8'-16'	POP	65
112S4SP0PU0816 (1382435)	Flat Stock	3/4" x 11-1/4" x 8'-16'	POP	65
112S4SP0PU1216 (1382436)	Flat Stock	<sup>3</sup> / <sub>4</sub> " x 11- <sup>1</sup> / <sub>4</sub> " x 12'-16'	POP	65
1151D (1461822)	Stool	<sup>11</sup> / <sub>16</sub> " x 4- <sup>1</sup> / <sub>4</sub> " x RL	PIN	57
1152D (1461823)	Stool	<sup>11</sup> / <sub>16</sub> " x 3- <sup>1</sup> / <sub>2</sub> " x RL	PIN	57
1157M (1461825)	Baseboard	<sup>13</sup> / <sub>16</sub> " x 7- <sup>1</sup> / <sub>2</sub> " x 16'	MDF/UL	16
1195D (1461830)	Stool	<sup>11</sup> / <sub>16</sub> " x 2- <sup>1</sup> / <sub>2</sub> " x RL	PIN	56
120D (1461844)	Half Round	1/2" x 1" x RL	PIN	61
122D (1461845)	Half Round	5/16" x <sup>11</sup> /16" x RL	PIN	61
124D (1461854)	Half Round	1/4" x 1/2" x RL	PIN	61
125P (1461860)	Baseboard Sho	e <sup>1</sup> / <sub>2</sub> " x 1" x 16'	PFJ	19
126 (1461861)	Baseboard Sho	e 1/2" x 3/4" x RL	PIN	19
126P (1682127)	Baseboard Sho	e 1/2" x 3/4" x 16'	LVL	19
127 (1461869)	Baseboard Sho	e <sup>7</sup> /16" x <sup>3</sup> /4" x RL	PIN	19
1310M (1461881)	Base Shoe	5/8" x 1" x 16'	MDF/UL	19
133D (1461884)	Astragal	<sup>11</sup> / <sub>16</sub> " x 1- <sup>3</sup> / <sub>4</sub> " x RL	PIN	58
133P (1382497)	Astragal	<sup>11</sup> / <sub>16</sub> " x 1- <sup>3</sup> / <sub>4</sub> " x 16'	PFJ	58
135WM (1461889)	Casing	1-1/8" x 4-3/8" x 16'	MDF/UL	32

MOULDINGS METRIE.COM

STOCK CODE	PROFILE TYPE	DIMENSIONS	SPECIES	PAGE
142D (1461893)	Screen Mould	1/4" x 3/4" x RL	PIN	62
144D (1461894)	Screen Mould	1/4" x 3/4" x RL	PIN	62
149D (1461896)	Glass Bead	3/8" x 1/2" x RL	PIN	60
14S4SM (1382516)	Flat Stock	<sup>23</sup> / <sub>32</sub> " x 3- <sup>1</sup> / <sub>2</sub> " x 16'	MDF/UL	65
14S4SMAP (1521326)	Flat Stock	3/4" x 3-1/2" x RL	MAP	65
14S4S0U0816 (1382525)	Flat Stock	<sup>3</sup> / <sub>4</sub> " x 3- <sup>1</sup> / <sub>2</sub> " x 8'-16'	0	65
14S4SP0PE (1461909)	Flat Stock	<sup>3</sup> / <sub>4</sub> " x 3- <sup>1</sup> / <sub>2</sub> " x 8'-16'	POP	65
14S4SP0PU0816 (1382536)	Flat Stock	<sup>3</sup> / <sub>4</sub> " x 3- <sup>1</sup> / <sub>2</sub> " x 8'-16'	POP	65
14S4SPRI (1484401)	Flat Stock	<sup>3</sup> / <sub>4</sub> " x 3- <sup>1</sup> / <sub>2</sub> " x 16'	PRI	65
15S4SPOPE (1461921)	Flat Stock	<sup>3</sup> / <sub>4</sub> " x 4- <sup>1</sup> / <sub>2</sub> " x 8'-16'	POP	65
15S4SP0PU0816 (1472818)	Flat Stock	<sup>3</sup> / <sub>4</sub> " x 4- <sup>1</sup> / <sub>2</sub> " x 8'-16'	POP	65
163D (1461927)	Baseboard Cap	<sup>11</sup> / <sub>16</sub> " x 1- <sup>3</sup> / <sub>8</sub> " x RL	PIN	20
163E7M (1382541)	Baseboard	9/16" x 7-1/4" x 16'	MDF/UL	12
163E7SPG (1472827)	Baseboard	9/16" x 7-1/4" x 16'	PFJ	12
163EM (1046044)	Baseboard	9/16" x 5-1/4" x 16'	MDF/UL	12
163EP (1382548)	Baseboard	<sup>11</sup> / <sub>16</sub> " x 5- <sup>1</sup> / <sub>4</sub> " x 16'	PFJ	12
163ESD (1461933)	Baseboard	9/16" x 5-1/4" x RL	PIN	12
163ESNYPG (1472832)	Baseboard	9/16" x 5-1/4" x 16'	PFJ	12
163ESPG (1382551)	Baseboard	<sup>9</sup> / <sub>16</sub> " x 5- <sup>1</sup> / <sub>4</sub> " x 16'	PFJ	12
163LD (1461937)	Baseboard Cap	9/16" x 1" x RL	PIN	20
163M (1382555)	Baseboard Cap	<sup>11</sup> / <sub>16</sub> " x 1- <sup>3</sup> / <sub>8</sub> " x 16'	MDF/UL	20
163P (1382557)	Baseboard Cap	11/16" x 1-3/8" x 16'	PFJ	20
164D (1461940)	Baseboard Cap	11/ <sub>16</sub> " x 1-1/ <sub>8</sub> " x RL	PIN	20
164P (1461941)	Baseboard Cap	11/16" x 1-1/8" x 16'	PFJ	20
16S4SM (1382579)	Flat Stock	<sup>23</sup> / <sub>32</sub> " x 5- <sup>1</sup> / <sub>2</sub> " x 16'	MDF/UL	65
16S4SMAP (1472847)	Flat Stock	3/4" x 5-1/2" x RL	MAP	65
16S4S0U0816 (1004234)	Flat Stock	3/4" x 5-1/2" x 8'-16'	0	65
16S4SOUE (1472857)	Flat Stock	3/4" x 5-1/4" x 8'-16'	0	65
16S4SPOPE (1461959)	Flat Stock	<sup>3</sup> / <sub>4</sub> " x 5- <sup>1</sup> / <sub>2</sub> " x 8'-16'	POP	65
16S4SP0PU0816 (1382597)		3/4" x 5-1/2" x 8'-16'	POP	65
16S4SP0PU1216 (1382598)		3/4" x 5-1/2" x 16'	POP	65
16S4SPRI (1472867)	Flat Stock	3/4" x 5-1/4" x 16'	PRI	65
172D (1461970)	Baseboard Cap	5/8" x 3/4" x RL	PIN	19
180D (1461971)	Brick Mould	1-1/4" x 2" x RL	PIN	59
180P (1382605)	Brick Mould	1-1/4" x 2" x 17'	PFJ	59
186D (1461976)	Panel Mould	3/8" x 1" x RL	PIN	53
18S4SM (1382620)	Flat Stock	<sup>23</sup> / <sub>32</sub> " x 7- <sup>1</sup> / <sub>4</sub> " x 16'	MDF/UL	65
18S4SMAP (1521447)	Flat Stock	3/4" x 7-1/4" x RL	MAP	65
18S4S0U0816 (1382628)	Flat Stock	3/4" x 7-1/4" x 8'-16'	0	65
18S4SOUE (1472891)	Flat Stock	3/4" x 7-1/4" x 8'-16'	0	65
18S4SPOPE (1461990)	Flat Stock	3/4" x 7-1/4" x 8'-16'	POP	65
18S4SP0PU0816 (1382638)		3/4" x 7-1/4" x 8'-16'	POP	65
18S4SP0PU1216 (1382639)		3/4" x 7-1/4" x 12'-16'	POP	65
18S4SPRI (1472901)	Flat Stock	3/4" x 7-1/4" x 16'		
197D (1462002)	Drip Cap	11/16" x 1-5/8" x RL	PRI	65 60
202D (1462005)	Corner Guard	1-1/8" x 1-1/8" x RL	PIN	
202D (1462003) 204D (1462007)	Corner Guard	1-1/8 x 1-1/8 x RL 1-1/4" x 1-1/4" x RL	PIN	60
204D (1462007) 205D (1462009)	Corner Guard	1-1/16" x 1-1/16" x RL		60
	Corner Guard		PIN	60
206D (1462013)		3/4" x 3/4" x RL	PIN MDE/III	60
207M (1382651)	Baseboard  Danel Mould	9/16" x 7-1/4" x 16'	MDF/UL	15
210LD (1472920)	Panel Mould	<sup>21</sup> / <sub>32</sub> " x 1- <sup>11</sup> / <sub>32</sub> " x RL	PIN	54

STOCK CODE	PROFILE TYPE	DIMENSIONS	SPECIES	PAGE
210P (1382653)	Panel Mould	<sup>11</sup> / <sub>16</sub> " x 1- <sup>5</sup> / <sub>8</sub> " x 16'	PFJ	54
215D (1462019)	Panel Mould	<sup>11</sup> / <sub>16</sub> " x 1- <sup>3</sup> / <sub>4</sub> " x RL	PIN	54
216D (1462020)	Panel Mould	<sup>11</sup> / <sub>16</sub> " x 1- <sup>1</sup> / <sub>2</sub> " x RL	PIN	54
217D (1462021)	Panel Mould	<sup>11</sup> / <sub>16</sub> " x 1- <sup>3</sup> / <sub>4</sub> " x RL	PIN	53
217P (1462023)	Panel Mould	<sup>11</sup> / <sub>16</sub> " x 1- <sup>3</sup> / <sub>4</sub> " x 16'	PFJ	53
218D (1462024)	Panel Mould	<sup>11</sup> / <sub>16</sub> " x 1- <sup>1</sup> / <sub>2</sub> " x RL	PIN	53
218LD (1462025)	Panel Mould	<sup>11</sup> / <sub>16</sub> " x 1- <sup>1</sup> / <sub>8</sub> " x RL	PIN	53
230 (1462027)	Hand Rail	1- <sup>7</sup> /16" x 1- <sup>5</sup> /8" x RL	PIN	51
230P (1462028)	Hand Rail	1-7/16" x 1-5/8" x 16'	PFJ	51
231 (1416033)	Hand Rail	1- <sup>7</sup> / <sub>16</sub> " x 1- <sup>5</sup> / <sub>8</sub> " x 16'	PIN	51
231H (1462030)	Hand Rail	1-7/16" x 1-5/8" x 14'-16'	Н	51
232H (1010656)	Full Round	1-1/2" x 1-1/2" x RL	Н	61
233 (1416035)	Full Round	1-5/16" x 1-5/16" x RL	PIN	61
233H (1484599)	Full Round	1-5/16" x 1-5/16" x RL	Н	61
240 (1462038)	Hand Rail	1-1/4" x 2-1/4" x RL	PIN	51
254 (1416042)	Square	1/2" x 3/4" x RL	PIN	62
254P (1462044)	Square	<sup>1</sup> / <sub>2</sub> " x <sup>3</sup> / <sub>4</sub> " x 16'	PFJ	62
255M (1462045)	Baseboard	<sup>11</sup> / <sub>16</sub> " x 5- <sup>1</sup> / <sub>2</sub> " x 16'	MDF/UL	17
265D (1462050)	Lattice	1/4" x 1-3/4" x RL	PIN	62
265LD (1462051)	Lattice	1/4" x 2-1/4" x RL	PIN	62
266D (1462052)	Lattice	1/4" x 1-5/8" x RL	PIN	62
267D (1462054)	Lattice	1/4" x 1-3/8" x RL	PIN	62
268D (1462055)	Lattice	1/4" x 1-1/8" x RL	PIN	62
270M (1382692)	Crown	11/16" x 6-3/4" x 16'	MDF/UL	49
271M (1382693)	Crown	<sup>11</sup> / <sub>16</sub> " x 5- <sup>1</sup> / <sub>4</sub> " x 16'	MDF/UL	49
275M (1462061)	Crown	7/8" x 6-1/4" x 16'	MDF/UL	47
280D (1462064)	Back Band	11/16" x 1-1/16" x RL	PIN	7
280P (1462065)	Back Band	11/16" x 1-1/16" x 16'	PFJ	7
292 [1462067]	Wainscot Cap	9/16" x 1-1/8" x RL	PIN	20
293 (1462068)	Wainscot Cap	15/16" x 1-5/8" x RL	PIN	63
294D (1472974)	Back Band	11/16" x 1-1/8" x RL	PIN	7
300P (1382712)	Chair Rail	1- <sup>1</sup> / <sub>16</sub> " x 3" x 16'	PFJ	59
315D (1462076)	Casing	11/ <sub>16</sub> " x 2-1/ <sub>2</sub> " x RL	PIN	21
315PG (1462077)	Casing	<sup>11</sup> / <sub>16</sub> " x 2- <sup>1</sup> / <sub>2</sub> " x 16'	PFJ	21
315PGI85 (1462078)	Casing	11/16" x 2-1/2" x 85"	PFJ	21
327 (1382723)	Casing	11/ <sub>16</sub> " x 2- <sup>1</sup> / <sub>4</sub> " x RL	PIN	21
327F07 (1382724)	Casing	11/16" x 2-1/4" x 7'	PIN	21
327P (1382725)	Casing	11/ <sub>16</sub> " x 2- <sup>1</sup> / <sub>4</sub> " x 14'	PFJ	21
327PI85 (1382728)	Casing	11/16" x 2-1/4" x 85"	PFJ	21
331WP (1382731)	Casing	5/8" x 3-7/16" x 16'	PFJ	27
3410S4SP (1382732)	Flat Stock	23/32" x 9-1/4" x 16'	PFJ	65
3412S4SP (1382733)	Flat Stock	23/32" x 11-1/4" x 16'	PFJ	65
3412S4SPOPP (1472993)	Flat Stock	3/4" x 11-1/4" x 16'	PRI	65
343S4SP (1462092)	Flat Stock	<sup>23</sup> / <sub>32</sub> " x 2- <sup>1</sup> / <sub>2</sub> " x 16'	PFJ	65
344S4SP (1382734)	Flat Stock	<sup>23</sup> / <sub>32</sub> " x 3- <sup>1</sup> / <sub>2</sub> " x 16'	PFJ	65
345S4SP (1462098)	Flat Stock	<sup>23</sup> / <sub>32</sub> " x 4- <sup>1</sup> / <sub>2</sub> " x 16'	PFJ	65
346ECBP (1382736)	Wainscot Elat Stock	3/4" x 5-3/8" x 16'	PFJ	55 6
346S4SP (1382738)	Flat Stock	<sup>23</sup> / <sub>32</sub> " x 5- <sup>1</sup> / <sub>2</sub> " x 16'	PFJ	65
348S4SP (1382740)	Flat Stock	<sup>23</sup> / <sub>32</sub> " x 7- <sup>1</sup> / <sub>4</sub> " x 16'	PFJ	65
351D (1462107)	Casing	11/16" x 2-1/2" x RL	PIN	22
351DI85 (1462108)	Casing	<sup>11</sup> / <sub>16</sub> " x 2- <sup>1</sup> / <sub>2</sub> " x 85"	PIN	22



## **INDEX**

STOCK CODE	PROFILE TYPE	DIMENSIONS	SPECIES	PAGE
351PGF14 (1462111)	Casing	<sup>11</sup> / <sub>16</sub> " x 2- <sup>1</sup> / <sub>2</sub> " x 14'	PFJ	22
351PGF16 (1462112)	Casing	<sup>11</sup> / <sub>16</sub> " x 2- <sup>1</sup> / <sub>2</sub> " x 16'	PFJ	22
351PGI85 (1462113)	Casing	<sup>11</sup> / <sub>16</sub> " x 2- <sup>1</sup> / <sub>2</sub> " x 85"	PFJ	22
356 (1462115)	Casing	<sup>21</sup> / <sub>32</sub> " x 2- <sup>1</sup> / <sub>4</sub> " x RL	PIN	22
356F07 (1382742)	Casing	<sup>21</sup> / <sub>32</sub> " x 2- <sup>1</sup> / <sub>4</sub> " x 7'	PIN	22
356M (1382744)	Casing	<sup>5</sup> /8" x 2- <sup>1</sup> /4" x 14'	MDF/UL	22
356MI85 (1416091)	Casing	5/8" x 2-1/4" x 85"	MDF/UL	22
356P (1382746)	Casing	<sup>5</sup> /8" x 2- <sup>1</sup> /4" x 14'	PFJ	22
356PI85 (1382748)	Casing	5/8" x 2-1/4" x 85"	PFJ	22
361 [1462123]	Casing	<sup>11</sup> / <sub>16</sub> " x 2- <sup>1</sup> / <sub>2</sub> " x RL	PIN	26
361M (1674153)	Casing	9/16" x 2-1/2" x 16'	MDF/UL	26
361P (1382759)	Casing	<sup>11</sup> / <sub>16</sub> " x 2- <sup>1</sup> / <sub>2</sub> " x 16'	PFJ	26
361WM (1382763)	Casing	9/16" x 3-1/2" x 16'	MDF/UL	26
361WP (1382764)	Casing	5/8" x 3-7/16" x 16'	PFJ	26
366 [1382766]	Casing	<sup>11</sup> / <sub>16</sub> " x 2- <sup>1</sup> / <sub>4</sub> " x RL	PIN	26
366F07 [1382767]	Casing	<sup>11</sup> / <sub>16</sub> " x 2- <sup>1</sup> / <sub>4</sub> " x 7'	PIN	26
366MF16 (1462135)	Casing	<sup>9</sup> /16" x 2- <sup>1</sup> /4" x 16'	MDF/UL	26
366PF14 (1462136)	Casing	<sup>11</sup> / <sub>16</sub> " x 2- <sup>1</sup> / <sub>4</sub> " x 14'	PFJ	26
366PI85 (1394463)	Casing	<sup>11</sup> / <sub>16</sub> " x 2- <sup>1</sup> / <sub>4</sub> " x 85"	PFJ	26
37P (1382791)	Casing	5/8" x 3-1/4" x 16'	PFJ	31
390D (1462150)	Chair Rail	<sup>11</sup> / <sub>16</sub> " x 2- <sup>5</sup> / <sub>8</sub> " x RL	PIN	59
390P (1382796)	Chair Rail	<sup>11</sup> / <sub>16</sub> " x 2- <sup>5</sup> / <sub>8</sub> " x 16'	PFJ	59
411M (1382803)	Casing	<sup>11</sup> / <sub>16</sub> " x 3" x 16'	MDF/UL	28
412M (1382810)	Baseboard	9/16" x 4-1/4" x 16'	MDF/UL	9
412P (1382811)	Casing	<sup>11</sup> / <sub>16</sub> " x 3- <sup>1</sup> / <sub>2</sub> " x 16'	PFJ	23
419BP (1640178)	Casing	<sup>21</sup> / <sub>32</sub> " x 3- <sup>1</sup> / <sub>2</sub> " x 16'	PFJ	24
41M (1382814)	Crown	1-3/16" x 6-5/16" x 16'	MDF/UL	48
430LD (1462167)	Baseboard	9/16" x 4-1/4" x RL	PIN	9
430LP (1462168)	Baseboard	9/16" x 4-1/4" x 16'	PFJ	9
43M (1382827)	Crown	1" x 6- <sup>15</sup> / <sub>16</sub> " x 16'	MDF/UL	37
444D (1462178)	Casing	<sup>11</sup> / <sub>16</sub> " x 3- <sup>1</sup> / <sub>2</sub> " x RL	PIN	22
444M (1382837)	Casing	<sup>11</sup> /16" x 3- <sup>9</sup> /16" x 15'	MDF/UL	22
444PG (1382838)	Casing	<sup>11</sup> / <sub>16</sub> " x 3- <sup>1</sup> / <sub>2</sub> " x 15'	PFJ	22
444PGI86 (1462183)	Casing	<sup>11</sup> / <sub>16</sub> " x 3- <sup>1</sup> / <sub>2</sub> " x 86"	PFJ	22
445LM (1462186)	Casing	<sup>11</sup> / <sub>16</sub> " x 3- <sup>1</sup> / <sub>4</sub> " x 16'	MDF/UL	27
445P (1382846)	Casing	<sup>11</sup> / <sub>16</sub> " x 3- <sup>1</sup> / <sub>4</sub> " x 16'	PFJ	27
446M (1462190)	Casing	<sup>11</sup> / <sub>16</sub> " x 3- <sup>1</sup> / <sub>2</sub> " x 15'	MDF/UL	29
446MAD (1462191)	Casing	<sup>11</sup> / <sub>16</sub> " x 3- <sup>7</sup> / <sub>16</sub> " x RL	PIN	29
446MAPG (1462193)	Casing	<sup>11</sup> / <sub>16</sub> " x 3- <sup>7</sup> / <sub>16</sub> " x 16'	PFJ	29
446MAPGI86 (1462194)	Casing	<sup>11</sup> / <sub>16</sub> " x 3- <sup>7</sup> / <sub>16</sub> " x 86"	PFJ	29
446PG (1462195)	Casing	<sup>11</sup> / <sub>16</sub> " x 3- <sup>1</sup> / <sub>2</sub> " x 16'	PFJ	29
446PGI86 (1462197)	Casing	<sup>11</sup> / <sub>16</sub> " x 3- <sup>1</sup> / <sub>2</sub> " x 86"	PFJ	29
448D (1462199)	Casing	<sup>11</sup> / <sub>16</sub> " x 3- <sup>1</sup> / <sub>2</sub> " x RL	PIN	21
452P (1382857)	Casing	<sup>11</sup> / <sub>16</sub> " x 2- <sup>1</sup> / <sub>2</sub> " x 16'	PFJ	23
45M (1394528)	Crown	<sup>9</sup> /16" x 5- <sup>3</sup> /16" x 16'	MDF/UL	36
45P (1382863)	Crown	<sup>11</sup> / <sub>16</sub> " x 5- <sup>1</sup> / <sub>4</sub> " x 16'	PFJ	36
472D (1462204)	Casing	9/16" x 2-1/2" x RL	PIN	23
472PG (1382867)	Casing	9/16" x 2-1/2" x 16'	PFJ	23
472PGI85 (1462206)	Casing	<sup>9</sup> / <sub>16</sub> " x 2- <sup>1</sup> / <sub>2</sub> " x 85"	PFJ	23
47LD (1462208)	Crown	9/16" x 4-9/16" x RL	PIN	35
47LPG (1462210)	Crown	<sup>9</sup> /16" x 4- <sup>9</sup> /16" x 16'	PFJ	35
				_

STOCK CODE	PROFILE TYPE	DIMENSIONS	SPECIES	PAGE
47M (1394541)	Crown	9/16" x 4-5/8" x 16'	MDF/UL	35
49D (1462213)	Crown	1/2" x 3-9/16" x RL	PIN	35
49LPG (1382885)	Crown	%16" x 3-%16" x 16'	PFJ	35
49M (1394557)	Crown	<sup>9</sup> /16" x 3- <sup>9</sup> /16" x 16'	MDF/UL	35
5025P (1473113)	Architrave	1-7/32" x 5-7/16" x 16'	PFJ	6
5030M (1382895)	Architrave	1- <sup>3</sup> / <sub>16</sub> " x 6- <sup>1</sup> / <sub>4</sub> " x 16'	MDF/UL	6
523M (1382899)	Casing	1" x 3-1/2" x 16'	MDF/UL	30
523P (1382900)	Casing	1-1/16" x 3-1/2" x 16'	PFJ	30
52LD (1462227)	Crown	9/16" x 2-3/4" x RL	PIN	35
535M (1382906)	Casing	<sup>11</sup> / <sub>16</sub> " x 3- <sup>1</sup> / <sub>2</sub> " x 16'	MDF/UL	29
53M (1462232)	Crown	9/16" x 2-5/8" x 16'	MDF/UL	35
53P (1382907)	Crown	9/16" x 2-5/8" x 16'	PFJ	35
5410S4SP (1382912)	Flat Stock	1-1/16" x 9-1/4" x 16'	PFJ	65
5412S4SP (1382915)	Flat Stock	1-1/16" x 11-1/4" x 16'	PFJ	65
544S4SP (1382918)	Flat Stock	1-1/16" x 3-1/2" x 16'	PFJ	65
544S4SPOP (1462247)	Flat Stock	1-1/16" x 3-1/2" x 6'-16'	POP	65
545M (1382920)	Baseboard	<sup>9</sup> /16" x 5" x 16'	MDF/UL	16
546S4SP (1382924)	Flat Stock	1-1/16" x 5-1/2" x 16'	PFJ	65
546S4SPOP (1462257)	Flat Stock	1-1/16" x 5-1/2" x 6'-16'	POP	65
548S4SP (1382926)	Flat Stock	1-1/16" x 7-1/4" x 16'	PFJ	65
548S4SPOP (1462264)	Flat Stock	1-1/16" x 7-1/4" x 6'-16'	POP	65
55D (1462270)	Crown	<sup>11</sup> / <sub>16</sub> " x 4- <sup>5</sup> / <sub>8</sub> " x RL	PIN	36
618 (1382931)	Baseboard	<sup>9</sup> /16" x 5- <sup>1</sup> /4" x RL	PIN	11
618BP (1640185)	Baseboard	9/16" x 5-1/2" x 16'	PFJ	13
618M (1382932)	Baseboard	<sup>1</sup> / <sub>2</sub> " x 5- <sup>1</sup> / <sub>4</sub> " x 16'	MDF/UL	11
618PG (1382933)	Baseboard	9/16" x 5-1/4" x 16'	PFJ	11
620P (1394610)	Baseboard	9/16" x 4-1/4" x 16'	PFJ	10
622D (1462281)	Baseboard	9/16" x 3-1/2" x RL	PIN	10
622PG [1462282]	Baseboard	9/16" x 3-1/2" x 16'	PFJ	10
623 (1382942)	Baseboard	9/16" x 3-1/4" x RL	PIN	10
623M (1566985)	Baseboard	1/2" x 3-1/4" x 16'	MDF/UL	10
623P (1382947)	Baseboard	<sup>9</sup> / <sub>16</sub> " x 3- <sup>1</sup> / <sub>4</sub> " x 16'	PFJ	10
624 [1462291]	Baseboard	9/16" x 3" x RL	PIN	10
624P (1382952)	Baseboard	9/16" x 3" x 16'	PFJ	10
660D (1462294)	Baseboard	9/16" x 4-1/4" x RL	PIN	11
660PG (1462295)	Baseboard	<sup>9</sup> /16" x 4- <sup>1</sup> /4" x 16'	PFJ	11
662D (1462296)	Baseboard	9/16" x 3-1/2" x RL	PIN	11
662PG (1462298)	Baseboard	9/16" x 3-1/2" x 16'	PFJ	11
67D (1462300)	Bed Mould	9/16" x 2-1/4" x RL	PIN	58
69D (1462302)	Bed Mould	9/16" x 3-1/4" x RL	PIN	58
70 (1462304)	Bed Mould	9/16" x 2-3/4" x RL	PIN	58
701M (1462305)	Crown	13/16" x 5-5/8" x 16'	MDF/UL	46
710D (1462306)	Baseboard	9/16" x 4-1/4" x RL	PIN	8
712D (1462307)	Baseboard	9/16" x 3-1/2" x RL	PIN	8
712M (1555934)	Crown	11/16" x 4-1/2" x 16'	MDF/UL	46
713 (1382972)	Baseboard	9/16" x 3-1/4" x RL	PIN	8
713P (1382973)	Baseboard	9/16" x 3-1/4" x 16'	PFJ	8
714 (1382975)	Baseboard	%16" x 3" x RL	PIN	
	Baseboard	9/16" x 3" x 16'	PFJ	8
/ I/IP I I 38 / 9 / / I	Duschuald	/ 10 A O A I O	1.10	U
714P (1382977) 716M (1462318)	Crown	1- <sup>3</sup> / <sub>16</sub> " x 5" x 16'	MDF/UL	47

MOULDINGS METRIE.COM

STOCK CODE	PROFILE TYPE	DIMENSIONS	SPECIES	PAGE
72D (1462322)	Bed Mould	9/16" x 2-1/4" x RL	PIN	58
74D (1462331)	Bed Mould	9/16" x 1-3/4" x RL	PIN	58
750P (1382985)	Baseboard	9/16" x 4-1/4" x 16'	PFJ	14
750WM (1382988)	Baseboard	<sup>1</sup> / <sub>2</sub> " x 5- <sup>1</sup> / <sub>4</sub> " x 16'	MDF/UL	14
750WP (1382989)	Baseboard	<sup>9</sup> /16" x 5- <sup>1</sup> /4" x 16'	PFJ	14
75P (1382995)	Bed Mould	<sup>9</sup> /16" x 1- <sup>5</sup> /8" x 16'	PFJ	58
76D (1462339)	Bed Mould	9/16" x 1-1/2" x RL	PIN	58
784M (1462340)	Crown	<sup>11</sup> / <sub>16</sub> " x 3- <sup>11</sup> / <sub>16</sub> " x 16'	MDF/UL	45
785M (1382998)	Crown	<sup>11</sup> / <sub>16</sub> " x 4- <sup>5</sup> / <sub>8</sub> " x 16'	MDF/UL	45
792LM (1382999)	Crown	1-3/16" x 7-13/16" x 16'	MDF/UL	40
794LM (1462347)	Crown	1" x 5-3/8" x 16'	MDF/UL	40
8047D (1462349)	Crown	1-1/8" x 2-1/2" x RL	PIN	34
8063M (1462350)	Casing	<sup>11</sup> / <sub>16</sub> " x 3- <sup>1</sup> / <sub>4</sub> " x 16'	MDF/UL	28
80P (1383005)	Crown	<sup>11</sup> / <sub>16</sub> " x 4- <sup>1</sup> / <sub>4</sub> " x 16'	PFJ	37
82D (1462352)	Cove	9/16" x 2-5/8" x RL	PIN	33
8412P (1462354)	Baseboard Cap	<sup>11</sup> / <sub>16</sub> " x 1- <sup>5</sup> / <sub>16</sub> " x 16'	PFJ	18
8416P (1462356)	Baseboard Cap	5/8" x 1-5/8" x 16'	PFJ	18
84D (1462366)	Cove	9/16" x 2-1/4" x RL	PIN	33
8535 (1462370)	Panel Mould	5/8" x <sup>7</sup> /8" x RL	PIN	54
856 (1462371)	Door Stop	3/8" x 1-3/8" x RL	PIN	50
8577D (1462373)	Baseboard Cap	5/8" x 3/4" x RL	PIN	20
8578P [1462374]	Panel Mould	11/16" x 1-1/8" x 16'	PFJ	53
85D (1462376)	Cove	9/16" x 1-3/4" x RL	PIN	33
86D (1462377)	Cove	9/16" x 1-5/8" x RL	PIN	33
8711P (1462378)	Baseboard	<sup>11</sup> / <sub>16</sub> " x 3- <sup>1</sup> / <sub>2</sub> " x 16'	PFJ	11
8725PF14 (1473248)	Casing	11/16" x 2-1/2" x 14'	PFJ	26
8746P (1462380)	Casing	11/16" x 4-3/16" x 16'	PFJ	32
8753WD (1462385)	Casing	11/16" x 2-1/2" x RL	PIN	27
8753WP (1462387)	Casing	11/16" x 2-1/2" x 14'	PFJ	27
8753WWD (1462389)	Casing	11/16" x 3-7/16" x RL	PIN	27
8753WWP (1462390)	Casing	11/16" x 3-7/16" x 16'	PFJ	27
876 (1522221)	Door Stop	7/16" x 1-3/8" x RL	PIN	50
886 (1462392)	Door Stop	3/8" x 1-3/8" x RL	PIN	50
886P (1383036)	Door Stop	3/8" x 1-3/8" x 16'	PFJ	50
901D (1462396)	Door Stop	7/16" x 4-1/4" x RL	PIN	50
9038M [1462399]	Casing	<sup>11</sup> / <sub>16</sub> " x 4- <sup>1</sup> / <sub>2</sub> " x 16'	MDF/UL	31
9039PG (1462401)	Casing	5/8" x 4-1/4" x 16'	PFJ	31
9053M (1383045)	Casing	1" x 4-1/2" x 16'	MDF/UL	28
9054LM (1462405)	Casing	11/16" x 3-1/2" x 16'	MDF/UL	28
9054P (1462406)	Casing	<sup>13</sup> / <sub>16</sub> " x 3- <sup>7</sup> / <sub>16</sub> " x 16'	PFJ	28
9083M (1462410)	Crown	1-3/8" x 2-3/4" x 16'	MDF/UL	34
9084P (1462412)	Crown	1-1/8" x 2-1/4" x 16'	PFJ	34
913D (1462414)	Door Stop	3/8" x 2-1/2" x RL	PIN	50
915D (1462414)	Door Stop	3/8" x 1-5/8" x RL	PIN	50
917LD (1462417)	Door Stop	3/8" x 1-5/16" x RL	PIN	50
9183M (1462418)	Casing	1-3/8" x 4-5/8" x 16'		32
		11/16" x 6-1/2" x 16'	MDF/UL	
9232M (1462419)	Baseboard		MDF/UL	17
9243M (1383054)	Baseboard	11/16" x 5-1/4" x 16'	MDF/UL	16
9263M (1383056)	Baseboard	11/16" x 7-1/16" x 16'	MDF/UL	17
92P (1462430)	Cove	3/4" x 7/8" x 16'	PFJ	33
93D (1462433)	Cove	3/4" x 3/4" x RL	PIN	33

STOCK CODE	PROFILE TYPE	DIMENSIONS	SPECIES	PAGE
946 (1522341)	Door Stop	3/8" x 1-3/8" x RL	PIN	50
946F07 (1383071)	Door Stop	<sup>3</sup> /8" x 1- <sup>3</sup> /8" x 7'	PIN	50
946P (1383073)	Door Stop	3/8" x 1-3/8" x 16'	PFJ	50
946PF07 (1383074)	Door Stop	<sup>3</sup> /8" x 1- <sup>3</sup> /8" x 7'	PFJ	50
94D (1462442)	Cove	<sup>11</sup> / <sub>16</sub> " x 1- <sup>1</sup> / <sub>8</sub> " x RL	PIN	33
954P (1383082)	Nosing	<sup>7</sup> / <sub>16</sub> " x 1- <sup>3</sup> / <sub>8</sub> " x 16'	PFJ	62
95D (1462447)	Cove	<sup>11</sup> / <sub>16</sub> " x <sup>7</sup> / <sub>8</sub> " x RL	PIN	33
96D (1462448)	Cove	5/8" x 3/4" x RL	PIN	33
960 (1462449)	Cove	5/8" x 3/4" x 6'-16'	0	33
972 (1462450)	Mullion	³/s" x 2" x RL	PIN	60
9750M (1383094)	Casing	<sup>11</sup> / <sub>16</sub> " x 3- <sup>1</sup> / <sub>2</sub> " x 16'	MDF/UL	22
9750P (1473319)	Casing	<sup>11</sup> / <sub>16</sub> " x 3- <sup>1</sup> / <sub>2</sub> " x 16'	PFJ	22
97M (1383100)	Casing	1" x 3-1/2" x 16'	MDF/UL	29
97P (1383101)	Casing	1-1/16" x 3-1/2" x 16'	PFJ	29
CLTBB (1477185)	Back Band	1-1/8" x 1-9/16" x 16'	PFJ	7
CVS1W1PMD16 (1324425)	Crown	1-3/16" x 5-7/16" x 16'	MDF/UL	38
DRDJ478855P (1393336)	Jamb	1- <sup>7</sup> / <sub>32</sub> " x 4- <sup>7</sup> / <sub>8</sub> " x 187"	PFJ	66
DRDJ48058P (1472548)	Jamb	1- <sup>7</sup> / <sub>32</sub> " x 4- <sup>5</sup> / <sub>8</sub> " x 182"	PFJ	66
DRDJ6855P (1472551)	Jamb	1- <sup>7</sup> / <sub>32</sub> " x 6- <sup>5</sup> / <sub>8</sub> " x 7'	PFJ	66
FF33410 (1472557)	Sheet Stock	<sup>3</sup> / <sub>4</sub> " x 4' x 10'	MDF/UL	63
FFUL12 (1327802)	Sheet Stock	1/2" x 4' x 8'	MDF/UL	63
FFUL34 (1327803)	Sheet Stock	3/4" x 4' x 8'	MDF/UL	63
FJS478855PL (1483431)	Jamb	<sup>11</sup> / <sub>16</sub> " x 4- <sup>7</sup> / <sub>8</sub> " x 185- <sup>1</sup> / <sub>2</sub> "	PFJ	66
FJS4815PL (1393273)	Jamb	<sup>11</sup> / <sub>16</sub> " x 4- <sup>5</sup> / <sub>8</sub> " x 82"	PFJ	66
FJS481P (1393276)	Jamb	<sup>11</sup> / <sub>16</sub> " x 4- <sup>5</sup> / <sub>8</sub> " x 16'	PFJ	66
FJS481PV (1393277)	Jamb	<sup>11</sup> / <sub>16</sub> " x 4- <sup>9</sup> / <sub>16</sub> " x 81"	PIN	66
FJS6815PL (1393284)	Flat Jamb	<sup>11</sup> / <sub>16</sub> " x 6- <sup>5</sup> / <sub>8</sub> " x 82- <sup>11</sup> / <sub>16</sub> "	PFJ	66
SJS48458WP (1483507)	Jamb	1-1/16" x 4-5/8" x 85"	PFJ	66
SJS48858P (1483508)	Jamb	1-1/16" x 4-5/8" x 85"	PFJ	66
WC1D (1472640)	Casing	1" x 3-7/16" x RL	PIN	30
WC1PG (1472642)	Casing	1" x 3-7/16" x 16'	PFJ	30
WC1PGI86 (1472643)	Casing	1" x 3-7/16" x 86"	PFJ	30
WC2M (1472644)	Casing	1-1/16" x 3-7/16" x 16'	MDF/UL	30
WC2P (1472645)	Casing	1-1/16" x 3-7/16" x 16'	PFJ	30
WC3PG (1472646)	Casing	<sup>3</sup> / <sub>4</sub> " x 2- <sup>7</sup> / <sub>16</sub> " x 16'	PFJ	30
WP432EP (1393458)	Baseboard	<sup>9</sup> / <sub>16</sub> " x 5- <sup>1</sup> / <sub>2</sub> " x 16'	PFJ	9







In addition to our vast profile assortment, we offer unique product solutions that make it easy to select and install millwork.





Curated moulding & interior door combinations that complement today's top décor trends.





Pre-painted & ready to install moulding solution that allows you to finish before you start.



#### METRIE® IS NORTH AMERICA'S LEADING MANUFACTURER AND DISTRIBUTOR OF INTERIOR MOULDINGS.

Metrie has the broad reach and supply chain expertise of an industry leader with the personal touch of a family business. We're committed to delivering tailored solutions that make it easier to transform houses into homes.



METRIE PRODUCTS DISTRIBUTED BY:





#### METRIE.COM

301 Bartlett Street, Suite 200 Northborough, MA 201532

**T:** 508.393.9959 **F:** 509.393.9010







